

Year 11 Supporting Success 2023-2024

Programme for the evening



Mrs Jenkins - Deputy Headteacher (Curriculum and Progress) Miss Armon - Head of Upper School



Mrs Jenkins, Deputy Headteacher Timeline, Subject assessment breakdown.



Ofqual, JCQ rules and regulations, exam results nationally, post results – remarks and retakes

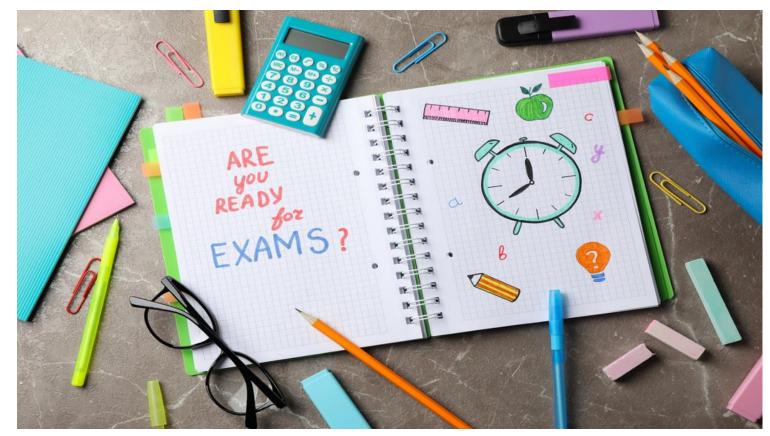


Careers and Post 16 pathways. Further Education Providers

Attendand Matters Miss Armon – attendance and outcomes



Miss Armon - Exam anxiety and stress



Examination timeline and guidance re. mocks

Ofqual has provided guidance to teachers to save evidence of student performance, this includes Mock exam results.

Nov Mocks (All subjects)	Art: 6 th + 7 th Nov Photography: 8 th + 9 th Nov Drama: Real GCSE 16 th Nov Written: 20 th Nov – 6 th Dec
March Core Mocks	Core (English, Maths, Science and History) 26 th Feb – 8 th March Final tweaks on Tiers of Entry MFL Speaking Mock Exams: 21 st – 22 nd March
Formal Practical Exams	Art: $22^{nd} - 23^{rd}$ April Photography: $24^{th} - 25^{th}$ April Spanish Speaking: $2^{nd} - 3^{rd}$ May French Speaking: $2^{nd} - 3^{rd}$ May Drama: (End of March), confirmed by the moderators in Jan/Feb Dance: 18^{th} Jan and 20^{th} March
Written Exams	9 th May – 26 th June Contingency afternoons 6 th June and 13 th June Contingency day 26 th June (national disruption) Students should not book holidays until after

the contingency date



GCSE English Literature



GCSE ENGLISH LITERATURE

Literature Paper 1: 13th May AM

- 1 hr 45 mins (some students get extra time)
- Section A: One question on *Romeo and Juliet*
- Section B: One question on 19th century novel:

The Sign of Four

Jekyll and Hyde

Great Expectations

A Christmas Carol

CLOSED BOOK

GCSE ENGLISH LITERATURE

Literature Paper 2: 20th May AM

- 2 hr 15 mins
- Section A: One question on An Inspector Calls
- Section B: One question on *Power and Conflict Poetry*
- Section C: One question on Unseen Poetry
- One comparison of two unseen poems

CLOSED BOOK



GCSE English Language



<u>GCSE ENGLISH LANGUAGE</u>

Language Paper 1: 23rd May AM

- 1 hr 45 mins
- Section A: Reading

One fiction extract, answer four questions

• Section B: Writing

One creative/descriptive task



<u>GCSE ENGLISH LANGUAGE</u>

Language Paper 2: 6th June AM

- 1 hr 45 mins
- Section A: Reading

Two non - fiction extracts, answer four questions

• Section B: Writing

One persuasive/argumentative task





GCSE Mathematics



GCSE Mathematics

Exam board: AQA Specification code: 8300

3 written exam papers each equally weighted

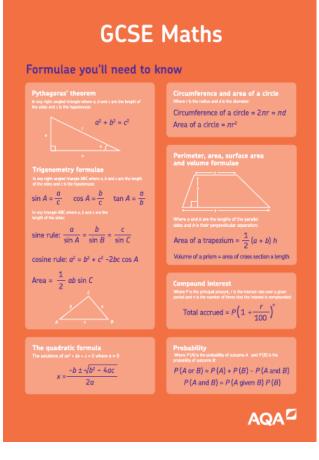
Foundation tier – covering grades 1 to 5 Higher tier – covering grades 4 to 9

Each exam paper consists of a mix of question styles, from short, single-mark questions (including multiple choice) to multi-step problems. The mathematical demand increases as a student progresses through the paper.

Tier of Entry is NOT shown on your result sheet





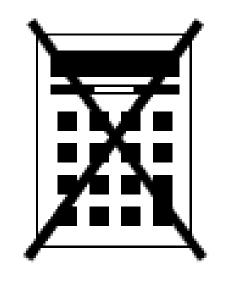




GCSE Mathematics

• In addition to the subject content, students should be able to recall, select and apply mathematical formulae.

• This is particularly important for the Higher tier as many of these formulae are no longer given.



Please write clearly in block capitals. Centre number Surname Forename(s)	Candidate number		
Surname	Candidale number		
Forename(s)			
Candidate signature		J	
GCSE		_	
MATHEMATICS			
MATHEMATICS			
Foundation Tier Paper 1 Non	-Calculator	-	
Thursday 24 May 2018 Mor	ning Time allowed:	1 hour 30 minutes	
Materials		For Examiner's Line	
For this paper you must have:			
 mathematical instruments 			
:X:		Pages Mark	
225		2-3	
You must not use a calculator.		2+3 4+5 6+7	
You must not use a calculator. Instructions • Use black ink or black ball-point pen. Draw dia	igrams in pencil.	2+3 4+5 6-7 8+9	
You must not use a calculator. Instructions • Use black ink or black ball-point pen. Draw dla • Fil in the boxes at the top of this page.	igrams in penoli.	2-3 4-5 6-7 8-9 10-11	
You must not use a calculator. Instructions • Use black ink or black ball-point pen. Draw dia • Fill in the boxes at the top of this page. • Answer all questions.		2+3 4+5 6-7 8+9	
You must not use a calculator. Instructions • Use black ink or black ball-point pen. Draw dia • Fill in the boxes at the top of this page. • Answer all questions. • You must answer the questions in the spaces outside the box around each page or on black	provided. Do not write pages.	243 446 647 849 10-11 12-13	
Yeu must not use a calculator. Instructions • Use black this or black ball-point pen. Draw dil • Fill in the boars at the top of the page. • Answer all questions. • Answer the questions in the spaces outside the boar around each page or on black to bo all rough work in this boac. cross through	provided. Do not write pages.	2-3 4-5 6-7 8-9 10-11 12-13 14-15	
You must not use a calculator. Instructions • Use black ink or black ball-point pen. Draw dia • Fill in the boxes at the top of this page. • Answer all questions. • You must answer the questions in the spaces outside the box around each page or on black	provided. Do not write pages.	2×3 4+5 6+7 8+5 10-11 12-13 16+15 16+17 16+19 20-21	
You must not use a calculator. Instructions I use back his or black ball-point pen. Draw du I il in the back at the log of the pose. A steare at questions. I or out our at an area of the descent pen be opposed to out not an area of the descent pen be opposed to ball enging work in this book, cross through the marked.	provided. Do not write pages. any work you do not want to	2-3 4-5 6-7 8-8 10-11 12-13 14-15 16-17 16-19 20-21 22-23	
You must not use a calculator. Instructions Use block not risks bal-point pen. Draw du Fill in the boxes at the top of the page. Anseer all questions. * You must answer the questions in the spaces ustable the box ascure saint page or in blank • D all mugg work in this book. Cross through the marked. Information Intermation	provided. Do not write pages. any work you do not want to	253 445 67 69 10-11 10-11 10-11 10-11 10-11 10-11 10-11 10-11 10-11 10-11 10-11 10-11 10-11 10-11 10-11 10-11 10-11 10-11 10-11 10-11 10-11 10-11 10-11 10-11 10-11 10-11 10-11 10-11 10-11 10-11 10-11 10-11 10-11 10-11 10-11 10-11 10-11 10-11 10-11 10-11 10-11 10-11 10-11 10-11 10-11 10-11 10-11 10-11 10-11 10-11 10-11 10-11 10-11 10-11 10-11 10-11 10-11 10-11 10-11 10-11 10-11 10-11 10-11 10-11 10-11 10-11 10-11 10-11 10-11 10-11 10-11 10-11 10-11 10-11 10-11 10-11 10-11 10-11 10-11 10-11 10-11 10-11 10-11 10-11 10-11 10-11 10-11 10-11 10-11 10-11 10-11 10-11 10-11 10-11 10-11 10-11 10-11 10-11 10-11 10-11 10-11 10-11 10-11 10-11 10-11 10-11 10-11 10-11 10-11 10-11 10-11 10-11 10-11 10-11 10-11 10-11 10-11 10-11 10-11 10-11 10-11 10-11 10-11 10-11 10-11 10-11 10-11 10-11 10-11 10-11 10-11 10-11 10-11 10-11 10-11 10-11 10-11 10-11 10-11 10-11 10-11 10-11 10-11 10-11 10-11 10-11 10-11 10-11 10-11 10-11 10-11 10-11 10-11 10-11 10-11 10-11 10-11 10-11 10-11 10-11 10-11 10-11 10-11 10-11 10-11 10-11 10-11 10-110 10-11 10-11 10-11 10-11 10-11 10-11 10-11 10-11 10-11 10-11 10-11 10-11 10-11 10-11 10-11 10-11 10-11 10-11 10-11 10-11 10-11 10-11 10-11 10-11 10-11 10-11 10-11 10-11 10-11 10-11 10-11 10-11 10-11 10-11 10-11 10-11 10-11 10-11 10-11 10-11 10-11 10-11 10-11 10-11 10-11 10-11 10-11 10-11 10-11 10-11 10-11 10-11 10-11 10-11 10-11 10-11 10-11 10-11 10-11 10-11 10-11 10-11 10-11 10-11 10-11 10-11 10-11 10-11 10-11 10-11 10-11 10-11 10-11 10-11 10-11 10-11 10-11 10-11 10-11 10-11 10-11 10-11 10-11 10-11 10-11 10-11 10-11 10-11 10-11 10-11 10-11 10-11 10-11 10-11 10-11 10-11 10-11 10-11 10-11 10-11 10-11 10-11 10-11 10-11 10-11 10-11 10-11 10-11 10-11 10-11 10-11 10-11 10-11 10-11 10-11 10-11 10-11 10-11 10-11 10-11 10-11 10-11 10-11 10-11 10-11 10-11 10-11 10-11 10-11 10-11 10-11 10-11 10-11 10-11 10-11 10-11 10-11 10-11 10-11 10-11 10-11 10-11 10-11 10-11 10-11 10-11 10-11 10-11 10-11 10-11 10-11 10-11 10-11 10-11 10-11 10-11 10-11 10-11 10-11 10-11 10-11 10-11 10-11 10-11 10-11 10-11 10-11 10-11 10-11 10-11 10-	
You must not use a calculator. Instructions Use block in or block bai-point pen. Draw du F III in the boxes at the top of the page. A notice all question duestions in the sporter to our must answer the question page or on block to all incide not in this book. Crists strongs be marked. In the marks for questions are shown in brasel The marks for the top tis page in 80.	provided. Do not write pages. any work you do not want to s.	2-3 4-5 6-7 8-8 10-11 12-13 14-15 16-17 16-19 20-21 22-23	
You must not use a calculator. Instructions Use block in or block bai-point pen. Draw du F III in the boxes at the top of the page. A notice all question duestions in the sporter to our must answer the question page or on block to all incide not in this book. Crists strongs be marked. In the marks for questions are shown in brasel The marks for the top tis page in 80.	provided. Do not write pages. any work you do not want to s. hd more answer paper.	253 445 67 69 10-11 10-11 10-11 10-11 10-11 10-11 10-11 10-11 10-11 10-11 10-11 10-11 10-11 10-11 10-11 10-11 10-11 10-11 10-11 10-11 10-11 10-11 10-11 10-11 10-11 10-11 10-11 10-11 10-11 10-11 10-11 10-11 10-11 10-11 10-11 10-11 10-11 10-11 10-11 10-11 10-11 10-11 10-11 10-11 10-11 10-11 10-11 10-11 10-11 10-11 10-11 10-11 10-11 10-11 10-11 10-11 10-11 10-11 10-11 10-11 10-11 10-11 10-11 10-11 10-11 10-11 10-11 10-11 10-11 10-11 10-11 10-11 10-11 10-11 10-11 10-11 10-11 10-11 10-11 10-11 10-11 10-11 10-11 10-11 10-11 10-11 10-11 10-11 10-11 10-11 10-11 10-11 10-11 10-11 10-11 10-11 10-11 10-11 10-11 10-11 10-11 10-11 10-11 10-11 10-11 10-11 10-11 10-11 10-11 10-11 10-11 10-11 10-11 10-11 10-11 10-11 10-11 10-11 10-11 10-11 10-11 10-11 10-11 10-11 10-11 10-11 10-11 10-11 10-11 10-11 10-11 10-11 10-11 10-11 10-11 10-11 10-11 10-11 10-11 10-11 10-11 10-11 10-11 10-11 10-11 10-11 10-11 10-11 10-11 10-11 10-11 10-11 10-11 10-11 10-11 10-11 10-11 10-11 10-11 10-11 10-11 10-11 10-11 10-11 10-11 10-11 10-11 10-110 10-11 10-11 10-11 10-11 10-11 10-11 10-11 10-11 10-11 10-11 10-11 10-11 10-11 10-11 10-11 10-11 10-11 10-11 10-11 10-11 10-11 10-11 10-11 10-11 10-11 10-11 10-11 10-11 10-11 10-11 10-11 10-11 10-11 10-11 10-11 10-11 10-11 10-11 10-11 10-11 10-11 10-11 10-11 10-11 10-11 10-11 10-11 10-11 10-11 10-11 10-11 10-11 10-11 10-11 10-11 10-11 10-11 10-11 10-11 10-11 10-11 10-11 10-11 10-11 10-11 10-11 10-11 10-11 10-11 10-11 10-11 10-11 10-11 10-11 10-11 10-11 10-11 10-11 10-11 10-11 10-11 10-11 10-11 10-11 10-11 10-11 10-11 10-11 10-11 10-11 10-11 10-11 10-11 10-11 10-11 10-11 10-11 10-11 10-11 10-11 10-11 10-11 10-11 10-11 10-11 10-11 10-11 10-11 10-11 10-11 10-11 10-11 10-11 10-11 10-11 10-11 10-11 10-11 10-11 10-11 10-11 10-11 10-11 10-11 10-11 10-11 10-11 10-11 10-11 10-11 10-11 10-11 10-11 10-11 10-11 10-11 10-11 10-11 10-11 10-11 10-11 10-11 10-11 10-11 10-11 10-11 10-11 10-11 10-11 10-11 10-11 10-11 10-11 10-11 10-11 10-11 10-11 10-11 10-11 10-11 10-11 10-11 10-11 10-11 10-11 10-11 10-11 10-11 10-11 10-11 10-	
You must not use a calculator. Instructions I be labels the of back ball-point pen. Draw du I mit in the bases at the log of the page. I was a set of the page of the page of the base around each page of the back to all many must has load. Create through the market I have made any set of the page of the back I have back to back the back and the page I have back to back the back and the page of the I have back to back the back and the page of the I have back the back the back and the page of the back I have back the back the back and the page of the back I have back the back the back and the back the back the back the back and the back the	provided. Do not write pages. any work you do not want to s. hd more answer paper.	253 445 67 69 10-11 10-11 10-11 10-11 10-11 10-11 10-11 10-11 10-11 10-11 10-11 10-11 10-11 10-11 10-11 10-11 10-11 10-11 10-11 10-11 10-11 10-11 10-11 10-11 10-11 10-11 10-11 10-11 10-11 10-11 10-11 10-11 10-11 10-11 10-11 10-11 10-11 10-11 10-11 10-11 10-11 10-11 10-11 10-11 10-11 10-11 10-11 10-11 10-11 10-11 10-11 10-11 10-11 10-11 10-11 10-11 10-11 10-11 10-11 10-11 10-11 10-11 10-11 10-11 10-11 10-11 10-11 10-11 10-11 10-11 10-11 10-11 10-11 10-11 10-11 10-11 10-11 10-11 10-11 10-11 10-11 10-11 10-11 10-11 10-11 10-11 10-11 10-11 10-11 10-11 10-11 10-11 10-11 10-11 10-11 10-11 10-11 10-11 10-11 10-11 10-11 10-11 10-11 10-11 10-11 10-11 10-11 10-11 10-11 10-11 10-11 10-11 10-11 10-11 10-11 10-11 10-11 10-11 10-11 10-11 10-11 10-11 10-11 10-11 10-11 10-11 10-11 10-11 10-11 10-11 10-11 10-11 10-11 10-11 10-11 10-11 10-11 10-11 10-11 10-11 10-11 10-11 10-11 10-11 10-11 10-11 10-11 10-11 10-11 10-11 10-11 10-11 10-11 10-11 10-11 10-11 10-11 10-11 10-11 10-11 10-11 10-11 10-11 10-11 10-11 10-11 10-11 10-110 10-11 10-11 10-11 10-11 10-11 10-11 10-11 10-11 10-11 10-11 10-11 10-11 10-11 10-11 10-11 10-11 10-11 10-11 10-11 10-11 10-11 10-11 10-11 10-11 10-11 10-11 10-11 10-11 10-11 10-11 10-11 10-11 10-11 10-11 10-11 10-11 10-11 10-11 10-11 10-11 10-11 10-11 10-11 10-11 10-11 10-11 10-11 10-11 10-11 10-11 10-11 10-11 10-11 10-11 10-11 10-11 10-11 10-11 10-11 10-11 10-11 10-11 10-11 10-11 10-11 10-11 10-11 10-11 10-11 10-11 10-11 10-11 10-11 10-11 10-11 10-11 10-11 10-11 10-11 10-11 10-11 10-11 10-11 10-11 10-11 10-11 10-11 10-11 10-11 10-11 10-11 10-11 10-11 10-11 10-11 10-11 10-11 10-11 10-11 10-11 10-11 10-11 10-11 10-11 10-11 10-11 10-11 10-11 10-11 10-11 10-11 10-11 10-11 10-11 10-11 10-11 10-11 10-11 10-11 10-11 10-11 10-11 10-11 10-11 10-11 10-11 10-11 10-11 10-11 10-11 10-11 10-11 10-11 10-11 10-11 10-11 10-11 10-11 10-11 10-11 10-11 10-11 10-11 10-11 10-11 10-11 10-11 10-11 10-11 10-11 10-11 10-11 10-11 10-11 10-11 10-11 10-11 10-11 10-11 10-11 10-11 10-11 10-11 10-11 10-11 10-11 10-11 10-11 10-11 10-11 10-	




Please write clearly in block capita	IG.			
Centre number		Candidate number]
Surname				
Forename(s)				
				•
Candidate signature				-
Higher Tier Paper	1 Non-Ca		• 1 hour 30 minu	tes
Materials				
			For Examiner's U	se
 mathematical Instruments 	¥		Pages Mar	•
 mathematical Instruments 	鬣			•
For this paper you must have: • mathematical instruments You must not use a calculator. Instructions	X		Pages Mar 2-3 4-5 6-7	•
mathematical instruments You must not use a calculator. Instructions Use black ink or black ball-point per		15 in pencil.	Pages Mar 2-3 4-5 6-7 8-9	
mathematical instruments You must not use a calculator. Instructions Use black ink or black ball-point per Fill in the boxes at the top of this pa		ts in pencil.	Pages Mar 2-3 4-5 6-7	
mathematical instruments You must not use a calculator. Instructions Use black hit or black ball-point per Fill in the boxes at the top of this pa Answer all questions.	ge.		Pages Mar 2-3 4-5 6-7 8-9 10-11	
mathematical instruments You must not use a calculator. Instructions Use black ink or black ball-point per Manual states at the top of this pa Answer all questions. You must answer the questions that page	ge. he spaces provi or on blank page	ided. Do not write	Pages Mar 2-3 4-5 6-7 8-9 10-11 12-13 14-15 16-17	
mathémátical Instruments You must not use a calculator. Instructions Use black ink or black ball-point per Pill in the boxes at the top or this pa Answer all questions. You must answer the questions in to custate the box around each page	ge. he spaces provi or on blank page	ided. Do not write	Pages Mar 2-3 4-5 6-7 8-9 10-11 12-13 14-15 16-17 18-19	×
mathematical Instruments You must not use a calculator. Instructions Use black this or black bail-point pee Fill in the boxes at the top of this pa Answer all questions. You must answer the questions in You must answer the questions in Do all rough work in this book. Crop be marked.	ge. he spaces provi or on blank page	ided. Do not write	Pages Mar 2-3 4-5 6-7 8-9 10-11 12-13 14-15 16-17	×
mathematical instruments You must not use a calculator. Instructions Use black hit or black ball-point per Fill in the boxes at the top of this pa Answer all questions. You must answer the questions in t outside the box around each page to De all rough work in this boxes.	ge. he spaces provi or on blank pag is through any v	ided. Do not write	Pages Mar 2-3 4-5 6-7 8-9 10-11 12-13 14-15 16-17 10-19 20-21	×
mathemistical instruments You must not use a calculator. Instructions Fill in the loaks at the log of this part Answer all questions. You must answer the questions in the outside the box around each page to bo all rough neutrin in the book. Crot be marked. Information The marks for questions are shown	ge. he spaces provi or on blank pag- is through any v in brackets. s 80.	ded. Do not write 86. rork you do not want to	Pages Mar 2-3 4-5 6-7 6-7 10-11 12-13 14-15 16-17 16-19 20-21 22-23	×
mathemistical instruments You must not use a calculator. Instructions Fill in the loaks at the log of this part Answer all questions. You must answer the questions in the outside the box around each page to bo all rough neutrin in the book. Crot be marked. Information The marks for questions are shown	ge. he spaces provi or on blank pag- is through any v In brackets. s 80. r, graph paper :	ided. Do not write 65. rork you do not want to and tracing paper.	Page Mail 2-3 4-5 4-5 6-7 8-9 10-11 12-13 16-15 16-17 16-19 20-21 22-23 24-24 24-24	*
mathemistical instruments You must not use a calculator. Instructions Fill in the loose at the foor fines A raise at questions. You must answer that death opper to all any structure at the source of the source at the source at the loose at rough work in this book. Croo be marked. Information The marks for questions are shown The marks for questions are shown to any ask for more answer paor	ge. he spaces provi or on blank pag- is through any v In brackets. s 80. r, graph paper :	ided. Do not write 65. rork you do not want to and tracing paper.	Pages Mar 2-3	x

Paper 1 16th May AM

1 hour 30 minutes

80 marks

Centre number Candidate nu Dumame Forename(s) Candidate segmenter	
Forename(5) Candidate signature	
Forename(5) Candidate signature]
Candidate signature	
)
GCSE	
MATHEMATICS	н
Higher Tier Paper 2 Calculator	
Thursday 7 June 2018 Morning Time al	llowed: 1 hour 30 minutes
Materials	
For this paper you must have:	For Examiner's Use
a calculator	Pages Mark
	29
mathematical instruments.	23
mathematical instruments. Instructions	4-5
mathematical Instruments. Instructions Use black lnk or black ball-point pen. Draw diagrams in penol.	4-5
mathematical instruments. Instructions Use black ink or black ball-point pen. Draw diagrams in pendi. Fill in the boxes at the top of this page.	4-5 6-7 8-9 10-11 12-13
nathematical instruments. Instructions Use black link or black ball-point pen. Draw diagrams in pencil. If lin the boxes at the log of this page. Ansarer all questions. Vour must ansare the questions in the spaces provided. Do not write	4-5 6-7 8-9 10-11 12-13 12-13
mathematical instruments. Instructions If the black ball-point per Craw diagrams in pendi. If is the black ball-point per Craw diagrams in pendi. How hower at the loop of this page. You must answer the questions in the spaces provided. Do not with order the questions in the spaces provided. Do not with orderable the out anound each page or on black pages.	4-5 6-7 10-11 12-13 14-15 16-17
mathematical instruments. Instructions If the black ball-point per Craw diagrams in pendi. If is the black ball-point per Craw diagrams in pendi. How hower at the loop of this page. You must answer the questions in the spaces provided. Do not with order the questions in the spaces provided. Do not with orderable the out anound each page or on black pages.	4-6 6-7 8-9 10-11 12-13 16-17 16-17 want to 16-19
mathematical instruments. Instruments Instruments Use tasks into closet ball-point pero. Craw diagrams in penol. If in the boor st the top of the page. Normant answer the questions in the spaces provided. Do not with our unstraint answer the questions in the space provided. Do not with our provident closet pero of the days to all inclusions. Cross through any work you do not to on matter.	4-5 6-7 10-11 12-13 14-15 16-17
nathematical instruments. Instructions Use back the to stoke ball-point pan. Craw diagrams in penol. Yi lin the boost at the boo of the page. Areare all questions Areare all questions the boost back page of or tobard, page. Joint page has not in the local. Cross through any work you on not to bermatule.	4-4 6-7 6-9 10-11 12-13 10-11 12-13 10-11 10-11 10-11 10-11 10-11 10-11 10-11 10-11 10-11 10-11 10-11 10-11 10-11 10-11 10-11 10-11 10-11 10-11 10-11 10-11 10-11 10-11 10-11 10-11 10-11 10-11 10-11 10-11 10-11 10-11 10-11 10-11 10-11 10-11 10-11 10-11 10-11 10-11 10-11 10-11 10-11 10-11 10-11 10-11 10-11 10-11 10-11 10-11 10-11 10-11 10-11 10-11 10-11 10-11 10-11 10-11 10-11 10-11 10-11 10-11 10-11 10-11 10-11 10-11 10-11 10-11 10-11 10-11 10-11 10-11 10-11 10-11 10-11 10-11 10-11 10-11 10-11 10-11 10-11 10-11 10-11 10-11 10-11 10-11 10-11 10-11 10-11 10-11 10-11 10-11 10-11 10-11 10-11 10-11 10-11 10-11 10-11 10-11 10-11 10-11 10-11 10-11 10-11 10-11 10-11 10-11 10-11 10-11 10-11 10-11 10-11 10-11 10-11 10-11 10-11 10-11 10-11 10-11 10-11 10-11 10-11 10-11 10-11 10-11 10-11 10-11 10-11 10-11 10-11 10-11 10-11 10-11 10-11 10-11 10-11 10-11 10-11 10-11 10-11 10-11 10-11 10-11 10-11 10-11 10-11 10-11 10-11 10-11 10-11 10-11 10-11 10-11 10-11 10-11 10-11 10-11 10-11 10-11 10-11 10-11 10-11 10-11 10-11 10-11 10-11 10-11 10-11 10-11 10-11 10-11 10-11 10-11 10-11 10-11 10-11 10-11 10-11 10-11 10-11 10-11 10-11 10-11 10-11 10-11 10-11 10-11 10-11 10-11 10-11 10-11 10-11 10-11 10-11 10-11 10-11 10-11 10-11 10-11 10-11 10-11 10-11 10-11 10-11 10-11 10-11 10-11 10-11 10-11 10-11 10-11 10-11 10-11 10-11 10-11 10-11 10-11 10-11 10-11 10-11 10-11 10-11 10-11 10-11 10-11 10-11 10-11 10-11 10-11 10-11 10-11 10-11 10-11 10-11 10-11 10-11 10-11 10-11 10-11 10-11 10-11 10-11 10-11 10-11 10-11 10-11 10-11 10-11 10-11 10-11 10-11 10-11 10-11 10-11 10-11 10-11 10-11 10-11 10-11 10-11 10-11 10-11 10-11 10-11 10-11 10-11 10-11 10-11 10-11 10-11 10-11 10-11 10-11 10-11 10-11 10-11 10-11 10-11 10-11 10-11 10-11 10-11 10-11 10-11 10-11 10-11 10-11 1
mathematical instruments. Instruments Instruments Use tasks into closet ball-point pero. Craw diagrams in penol. If in the boor st the top of the page. Normant answer the questions in the spaces provided. Do not with our unstraint answer the questions in the space provided. Do not with our provident closet pero of the days to all inclusions. Cross through any work you do not to on matter.	4-6 8-7 8-9 10-11 12-13 16-19 10-11 10-19 10-11 10-19 10-11 10-11 10-12 10-12 10-12 10-12 10-12 10-12 10-12 10-12 10-12 10-12 10-12 10-12 10-12 10-12 10-12 10-12 10-12 10-12 10-12 10-12 10-12 10-12 10-12 10-12 10-12 10-12 10-12 10-12 10-12 10-12 10-12 10-12 10-12 10-12 10-12 10-12 10-12 10-12 10-12 10-12 10-12 10-12 10-12 10-12 10-12 10-12 10-12 10-12 10-12 10-12 10-12 10-12 10-12 10-12 10-12 10-12 10-12 10-12 10-12 10-12 10-12 10-12 10-12 10-12 10-12 10-12 10-12 10-12 10-12 10-12 10-12 10-12 10-12 10-12 10-12 10-12 10-12 10-12 10-12 10-12 10-12 10-12 10-12 10-12 10-12 10-12 10-12 10-12 10-12 10-12 10-12 10-12 10-12 10-12 10-12 10-12 10-12 10-12 10-12 10-12 10-12 10-12 10-12 10-12 10-12 10-12 10-12 10-12 10-12 10-12 10-12 10-12 10-12 10-12 10-12 10-12 10-12 10-12 10-12 10-12 10-12 10-12 10-12 10-12 10-12 10-12 10-12 10-12 10-12 10-12 10-12 10-12 10-12 10-12 10-12 10-12 10-12 10-12 10-12 10-12 10-12 10-12 10-12 10-12 10-12 10-12 10-12 10-12 10-12 10-12 10-12 10-12 10-12 10-12 10-12 10-12 10-12 10-12 10-12 10-12 10-12 10-12 10-12 10-12 10-12 10-12 10-12 10-12 10-12 10-12 10-12 10-12 10-12 10-12 10-12 10-12 10-12 10-12 10-12 10-12 10-12 10-12 10-12 10-12 10-12 10-12 10-12 10-12 10-12 10-12 10-12 10-12 10-12 10-12 10-12 10-12 10-12 10-12 10-12 10-12 10-12 10-12 10-12 10-12 10-12 10-12 10-12 10-12 10-12 10-12 10-12 10-12 10-12 10-12 10-12 10-12 10-12 10-12 10-12 10-12 10-12 10-12 10-12 10-12 10-12 10-12 10-12 10-12 10-12 10-12 10-12 10-12 10-12 10-12 10-12 10-12 10-12 10-12 10-12 10-12 10-12 10-12 10-12 10-12 10-12 10-12 10-12 10-12 10-12 10-12 10-12 10-12 10-12 10-12 10-12 10-12 10-12 10-12 10-12 10-12 10-12 10-12 10-12 10-12 10-12 10-12 10-12 10-12 10-12 10-12 10-12 10-12 10-12 10-12 10-12 10-12 10-12 10-12 10-12 10-12 10-12 1
- international instruments. Bissections Bissecti	44 67 89 1001 1001 1001 1001 1001 1001 1001 1001 1001 1001 1001 1001 1001 1001 1001 1001 1001 1001 1001 1001 1001 1001 1001 1001 1001 1001 1001 1001 1001 1001 1001 1001 1001 1001 1001 1001 1001 1001 1001 1001 1001 1001 1001 1001 1001 1001 1001
extremutical instruments. Instruments the back for the data back-point pain. Draw diagrams in pendi. #" in the local back point point Draw diagrams in pendi. #" in the local back point point. #" in the local back point point back points back	4-4 10-1 10-1 10-1 10-1 10-1 10-1 10-1 10-1 10-1 10-1 10-1 10-1 10-1 10-1 10-1 10-1 10-1 10-1 10-1 10-1 10-1 10-1 10-1 10-1 10-1 10-1 10-1 10-1 10-1 10-1 10-1 10-1 10-1 10-1 10-1 10-1 10-1 10-1 10-1 10-1 10-1 10-1 10-1 10-1 10-1 10-1 10-1 10-1 10-1 10-1 10-1 10-1 10-1 10-1 10-1 10-1 10-1 10-1 10-1 10-1 10-1 10-1 10-1 10-1 10-1 10-1 10-1 10-1 10-1 10-1 10-1 10-1 10-1 10-1 10-1 10-1 10-1 10-1 10-1 10-1 10-1 10-1 10-1 10-1 10-1 10-1 10-1 10-1 10-1 10-1 10-1 10-1 10-1 10-1 10-1 10-1 10-1 10-1 10-1 10-1 10-1 10-1 10-1 10-1 10-1 10-1 10-1 10-1 10-1 10-1 10-1 10-1 10-1 10-1 10-1 10-1 10-1 10-1 10-1 10-1 10-1 10-1 10-1 10-1 10-1 10-1 10-1 10-1 10-1 10-1 10-1 10-1 10-1 10-1 10-1 10-1 10-1 10-1 10-1 10-1 10-1 10-1 10-1 10-1 10-1 10-1 10-1 10-1 10-1 10-1 10-1 10-1 10-1 10-1 10-1 10-1 10-1 10-1 10-1 10-1 10-1 10-1 10-1 10-1 10-1 10-1 10-1 10-1 10-1 10-1 10-1 10-1 10-1 10-1 10-1 10-1 10-1 10-1 10-1 10-1 10-1 10-1 10-1 10-1 10-1 10-1 10-1 10-1 10-1 10-1 10-1 10-1 10-1 10-1 10-1 10-1 10-1 10-1 10-1 10-1 10-1 10-1 10-1 10-1 10-1 10-1 10-1 10-1 10-1 10-1 10-1 10-1 10-1 10-1 10-1 10-1 10-1 10-1 10-1 10-1 10-1 10-1 10-1 10-1 10-1 10-1 10-1 10-1 10-1 10-1 10-1 10-1 10-1 10-1 10-1 10-1 10-1 10-1 10-1 10-1 10-1 10-1 10-1 10-1 10-1 10-1 10-1 10-1 10-1 10-1 10-1 10-1 10-1 10-1 10-1 10-1 10-1 10-1 10-1 10-1 10-1 10-1 10-1 10-1 10-1 10-1 10-1 10-1 10-1 10-1 10-1 10-1 10-1 10-1 10-1 10-1 10-1 10-1 10-1 10-1 10-1 10-1 10-1 10-1 10-1 10-1 10-1 10-1 10-1 10-1 10-1 10-1 10-1 10-1 10-1 10-1 10-1 10-1 10-1 10-1 10-1 10-1 10-1 10-1 10-1 10-1 10-1 10-1 10-1 10-1 10-1 10-1 10-1 10-1 10-1 10-1 10-1 10-1 10-1 10-1 10-1 10-1 10-1 10-1 10-1 10-1 10-1 10-1 10-1 10-1 10-1 10-1 10-1 10-1 10-1 10-1 10-1 10-1 10-1 10-1 1



SUBBRITTEN MUSIC RECONUS UT SERVIAMIS


Centre number Candidate number	
Sumame	
Forename(s)	
Candidate signature	
GCSE	
MATHEMATICS	- F
Foundation Tier Paper 2 Calculator	•
Thursday 7 June 2018 Morning Time allowed:	1 hour 30 minutes
Materials	For Examiner's Use
	Pages Mark
a calculator	
a calculator	Pages Mark 2-3 4-6
For this paper you must have: • acaulation • mathematical instruments.	Pages Mark 2-3 4-5 6-7
a calculator mathematical instruments. Instructions Use block link or block ball-point pen. Draw diagrams in pendi.	Pages Mark 2-3 4-6
a catoulator mathematical instruments. Instructions	Pages Mark 2-3 4-6 6-7 10-11 12-13
a calcular instruments. instruments. instructions to take back ball-point pan. Draw diagrams in pendi. if in the boost as the top of this page. Anser all questions. You must assers the trey levelston in the spaces provided. Do not write	Page: Mark 2-3 4-6 6-7 8-9 10-11 12-13 14-15 14-15
	Pages Nark 3-3 4-4 6-7 10-11 10-11 10-13 14-15 16-15 16-19
	Pages Mark 2-3 4-4 6-7 6-7 10-11 12-13 14-16 14-17 10-19 220-1
	Pages Nark 3-3 4-4 6-7 10-11 10-11 10-13 14-15 16-15 16-19
	Pages Mark 2-3 4-4 6-7 10-11 13-13 14-15 16-15 16-15 16-15 16-15 16-15 16-15 16-15 16-15 16-15 16-15 16-15 16-15 16 16 16 16 16 16 16 16 16 16 16 16 16
	Pages lawk 2-3 4-4 4-4 4-4 4-4 4-4 4-4 4-4 4-4 4-4 4
a calcular a calcular a calcular between the set of the set	Pages lawk 2-3 4-4 4-4 4-4 4-4 4-4 4-4 4-4 4-4 4-4 4

Paper 2 3rd June AM

1 hour 30 minutes

80 marks

Please write clearly in block capitals.	
Centre number Candid	date number
Surname	
Forename(s)	
Candidate signature	
GCSE	_
MATHEMATICS	
MATHEMATICS	
Higher Tier Paper 3 Calculator	
The second se	and all second at here and an income
,	me allowed: 1 hour 30 minute
Materials	me allowed: 1 hour 30 minute For Examiners Use
Materials For this paper you must have:	
Materials	For Examiner's Use Pages Mark 2-3
Materials For this paper you must have:	For Examiner's Use Pages Mark 2-3 4-5
Materials For this paper you must have:	Por Examiner's Use Pages Mark 2-3 4-6 6-7
Materials for this paper you must have: a calculator mathematical insiruments. Instructions Use black this of black ball-point pen. Draw diagrams in pendi	For Examiner's Use Pages 2-3 4-5 6-7 6-4
Materials for this paper you must have: a actuator mathematical instruments. Instructions Use black in for black ball-joint pen. Draw diagrams in pend P in the boars at the top of this page.	Pages Variation Variatio Variation Variatio Variat
Materials for this paper you must have: a calculator mathematical instruments. Instructions in the roll ball ball-point pen. Orae diagrams in pendi in even and questions.	Por Baminers Use Pages Mark 2-3 4-4 6-7 6-7 10-11 10-11 10-13 01 write 44-15
Materials For the paper you must have: a adouator mathematical instruments. Instructions Use black into chlack ball-goint pen. Draw diagrams in penol Pill in the boxes at the top of this page. Anseer all questions.	For Source's Use Pages Man 2-3 4-6 4-7 8-9 10 10-11 10-11 10-11 12-13 16-17 16-17 16-17
Autorials to a law payor much have: mathematical trainments. Instructions Use load in the lamb balance of the source of the Autorial and the lamb balance of the source of the Autorial answer the spacetors in the space provides ion in You much answer the spacetors in the space provides ion in the source of the source of the space provides ion in the source of the the source of the source provides ion in the source of the the source of the source provides ion in the source of the source of the source of the source provides ion in the source of the the source of the source o	Per Daminers UP Page: Mar. 2-3 Aar. 4-4 4-5 6-7 8-9 10-11 12-13 12-14 12-11 12-15 16-15 01 write 16-15 16-15 16-15 10 want to 16-15 16-15
Adversals for this page you must have: mathematical induments. Use back induments in the loase at the top of this page. Answer all questions. Answer all questions costs the top a control each page on the space. Do all may have in this book. Cross through any work you do the matted.	For Daminers Up Pages Mark 2-33 Mark 2-34 4-4 4-4 4-7 10-11 10-11 10-11 10-11 10-11 10-11 01 write 14-17 10 not want to 16-19 20-21 20-21
Autorials for this page you must have: instrumticals instruments. Instrumticals instruments. Use board instruments. You must answer the questions in the spaces provide to or you must answer the questions in the spaces provide to or disks the board and/we also page or to the page. Co all mounts in this board. Cross strugging any work you do more and the questions are shown in boarders. The market for questions are shown in boarders.	Part Sammer 100 Payer Non 4-4
Address for this paper you must have a backdom mathematical instruments. Use loads instruments. Use loads instruments. Use loads instruments in the observation for young and Anameral adjustions. You must answer the specifical page. Anameral adjustions to all injustical adjustical page. Do all injustical adjustical page.	Part Sammer 100 Payer Non 4-4
Addression Addression and Addression addression addression addression Addression addression addression Addression addression addression Volume laboration addression Addression addression Volume laboration Volume la	Part Sammer 100 Payer Non 4-4



REALTION MUSIC PRESERVE

Centre number	Candidate numbe		۱L
		r	
Surname			
Forename(s)			·
			-
Candidate signature			-)
Foundation Tier Paper 3 Calculator			
Tuesday 12 June 2018 Morning	Time allow	ed: 1 hour 30 minu	tes
	Time allow		
Materials For this paper you must have: • a calculator	Time allow	For Examiner's U Pages Mar 2-3 4-5	Jse
Materials For this paper you must have: • acatulator • mathematical instruments.		For Examiner's U Pages Mar 2-3	Jse
Materials For this paper you must have: a calculator mathematical instruments. Instructions Use black ink or black ball-point pen. Draw diagrame in		For Examiner's U Pages Mar 2-3 4-5 6-7	Jse
Materials For this page you must have: • adoutator • rathematical instruments. Instructions • Use block in to floak dail-point pen. Draw diagrams is • Fill in the boxes at the log of this page. • Anseer all questions.	1 pendil.	For barriers U Pages Mar 2-3 4-5 6-7 8-9 10-11 12-13	Jse
Materials For this page you must have: a saturator mathematic instruments. Instructions Use boas ner claad ball point pen. Draw diagrams in Use boas ner claad ball point pen. Draw diagrams in Ansere all geations. Ansere all geations.	1 pendil.	For barriers U Pages Mar 2-3 4-4 6-7 8-9 10-11	Jse
Materials or the paper you must have: mathematical instruments. Instructions Use took his or biologont pen. Draw diagrams in Pil in the coses at the top of this page. Assard at question. Assard at questions.	1 pencil. 1. Do not write	For Dambers U Pages Mer 3-3 6-7 8-3 10-11 12-13 14-15 14-15 14-17 16-17 16-17 16-19 20-21	Jse
Manufactor or the paper you must have: a second mathematical interments. Instructions Use tools what a the too of this path. Assert all queues have too of this path. Xion stat a search too of this path. You must answer the queues have too Assert all queues too. You must answer the queues for the queues provides to all mugh and in this book. Creas through any work the manufactor.	1 pencil. 1. Do not write	Per banners U Pages Mer 2-3 Mer 6-7 Mer 10-11 12-13 14-15 14-15 16-17 10-11 10-13 12-12 10-14 12-12 20-21 22-23	Jse
Attachtage To the paper you must have: a social a social to the paper you must have: a social to the paper you must have: the paper of the paper to the paper you have be the paper of the paper of the paper you have be the paper of the paper of the the	1 pencil. 1. Do not write	to	Jse
Manada A control of the service of	1 pencil. 1. Do not write 1 you do not want	Part Daminers U Pages Mar 2-3 Mar 4-4 4-4 6-7 10-11 10-11 10-13 14-15 14-15 14-15 14-17 12-21 22-22 22-22 24-22 24-27 24-27	Jse
Manada A control of the service of	1 pencil. 1. Do not write 1 you do not want	to	lse
Materials = calcular = calcular instructions = the formation of the second part = in the constant balance of the second part = in the constant of the second parts through any work = in the formation = in the constant of the second parts through any work = in the constant of the second parts through any work = in the constant of the second parts through any work = in the constant of the second parts through any work = in the constant of the second parts through any work = in the constant of the second parts through any work = in the constant of the second parts the second parts through any work = in the constant of the second parts the second parts through any work = in the constant of the second parts the se	1 pencil. 1. Do not write 1 you do not want	Part Daminers U Pages Mar 2-3 Mar 4-4 4-4 6-7 10-11 10-11 10-13 14-15 14-15 14-15 14-17 12-21 22-22 22-22 24-22 24-27 24-27	lse

Paper 3 10th June AM

1 hour 30 minutes

80 marks



MEAT sheets

lame:	Clas	ss Fo	orm:		Tar	get:	Grad	le:		
					4	4-	5-			
										—
AQA 8300 June 2017 Paper 1F (non-calculator)				AQA 8300 June 2017 Paper 2F (calculator)					AQA 8300 June 2017 Paper 3F (calculator)	╧
1 Time - converting hours/mins (KS3 clip N7b)	1	1	1	Units (clip N7a)	1	1		1	ordering negative numbers (clip 23)	1
2 Adding fractions and decimals (clip 84, 17, 71)		1	2	Multiples (clip 28)	1	1		_	writing expressions (clip A3, A2, A4)	1
3 Properties of polygons (clip 10)	1	1	3	Converting fractions to decimals (clip 84)	1	1			ordering fractions (clip 70)	1
4 Solving 1 step equations (clip 135)	1	1	4	Inequality sign (A20a)	1	1			Indices (clip 29)	1
5 Multiplying 2 digit numbers (clip 19)		3	5	use of a calculator (clip 77) rounding (clip 32)	2	2		5a	simplifying/collecting like terms (Clip A6, A7a)	2
6a Frequency trees, fractions and % of an amount (clip 57, 72, 87)		4	6	pictograms (clip 16)	3	3		_	expanding a single brackets and collecting like terms (clip A6, 93)	
6b Writing a fraction, simplist form		2		median (clip 62)	2	2			Methodical organisation (no clip)	4
7 Estimation (clip 91)	2	2		directions and bearings (clip 124)	1	0		_	Function machines (clip 36)	2
8 Money calculations (clip 22b)		3		directions and bearings (clip 124)	1	0		_	Interpreting a dual bar chart (clip 15)	1
9 Dividing decimals by 2 digits (clip 20, 67)		2		scales/distances from maps (no clip)	4	4		_	calculating mean	2
10 Multiplying fractions, mixed numbers (clip 73, KS3 clip N35)		0	9	Bank statements (no clip)	2	2			reading dual bar chart	3
11 Perimeter (clip 52)		4	10	Fractions of an amount (clip 72)	2	2		_	factors and simple probability (clip 28, 59)	3
12 Substitution (clip 95)		5	11	two step equations (clip 135a)	2	2		_	area of rectangles and triangles (clip 53, 54)	3
13 BIDMAS (clip 75)		0		scatter graphs (clip 129)	2	1			Time (clip N7b)	3
14 Sample spaces, probability, primes (KS3 clip P2b, clip 59, 28)		5		range, % amount	6	4		12	ordering, fractions, percentages and decimals (clip 85)	2
15 Sharing in a ratio (clip 38, 106)		3		angles around a point (clip 45)	2	2			Tangents (clip 116)	1
6a Substituting into an equation		2		converting units (no clip)	3	0		_	area counting squares (clip 116)	1
6b Plotting straight line graphs (y=mx+c) (clip 96)		n		sequences (clip 104)	2	2		_	Plan views and elevations and naming solids (clip 51, 43)	2
17 Index notation (clip 34, 131)		0		writing ratio (clip 38)	1	1			cube numbers (clip 81)	3
18 Place value, standard form (clip 1, 83)	2	0		converting percentages to fractions. (Place value) (clip 85)	1	1			similar triangles (clip 144)	3
9a Converting units of measure (no clip)	2	2		Money problems including percentages (clip 22b, 86)	6	6		_	ratio and number lines (scales) (clip 38, 4)	2
9b Writing a formula (clip 137)		0		Understanding ratio (clip 38)	2	1		_	Best buys (clip 41)	5
20 Area of a square & circle (in terms of pi) (clip 53, 117)	3	0		Simple probability (clip 59)	2	1		_	substitution (clip 95)	4
21 % of an amount, money calculations (clip 87, 22b)		5		Volume and rates of changes (clip 115)	6	6			fractions and percentages (clip 72, 86)	3
2a Compound measures - density (clip 142, KS3 clip R11b)	1	1		Pythagoras (clip 150b)	3	0			Ratio (clip 106)	3
2b Compound measures - speed (clip 142, KS3 clip R11a)	1	1		distance time graphs (clip 143)	4	1		_	congruent shapes (clip 12b)	1
23 Exterior angles in polygons (clip 123)	2	1		pie charts (clip 128a)	3	1			congruent shapes (clip 12b)	1
24 Understanding fractions and ratio (clip 107)	1	0		Problem solving, (fractions, probability and expressions) (no clip)	4	0			bounds (clip 132,206)	4
25 Averages form a table (clip 130a, 130b)	4	1		Plotting a quadratic curve (clip 98)	4	2		_	angles in parallel lines (clip 120)	7
26 Product of prime factors (clip 78)		3		ordering numbers/standard form (clip 83)	2	2			fractions of an amount and probability (clip 72, 59)	5
27 Exact trig values (clip 173)	1	0		rearranging formula (clip 136,190)	2	0		_	factorising a quadratic (clip 157)	1
28 Simultaneous equations (clip 162)	3	0		trig in right angled triangles (clip 168)	2	0			inequalities (clip 139)	2
Total	: 80	53		Total:	80	52			Total:	80
		56%				65%				
		5-				4+				



Useful Mathematics Websites

X

Pupil

v 201

e 20

ov 2013

no 20

ar 201

ov 2012

03 UT SET						_
	Aaths Watch	Login				
		Username Password				
Aaths Watch		Login With Wonde			View Demo Login	
Clip 25 Equivalent Fractions	One Minute Maths	eractive Questions Worksheet	Find	a Clip		
				Qualification	GCSE •	
				Tier	All	
				Grade	All	
				Торіс	All	
				Search	fraction	
			_			
			Choo	se Clip (16)		
1	2	4	Clip	Title		
2	4	8	24	Introduction to Fr		
I ÷ 2 = 0·5	•		25	Equivalent Fracti		
			26	Simplifying Fracti		
			70	Comparing Fract		
			71a	-	racting Fractions - A Stan	
			71b 72	Finding and Subt	racting Fractions - An Alte	er
01:05			73	Multiplying Fractio		
		🗆 all 🗢 🛛 🎦	74	Dividing Fraction		

									(r)	E				h				C]			
										С	El	TΝ	R	EI	D	:																		
											۶F	RI	J.	٩٨	٨F	a.																		
m	eth	od																																
		aths								P/	45	S	W	0	RI	D :																	2	FH
il view	•	%	Grade	_	Pupik	_	•																									_	_	Total
017 IF	R 🗸 ? <table-cell></table-cell>	0	?	-	02	_	_		J	L	0	gı	n																		2	_	30	0%
017 2F	R 🗸 ? <table-cell></table-cell>	0	?	-	02	_	_																									29	Ļ	
017 3F	R 🗸 ? <table-cell></table-cell>	0	?		02	03		05	06	07	08	09	10	11	12	13	14	15	16	17	18	19 19	20	21	22	-	24	25	24	07		00		0.0077
əti iF əti 2F	R√? 8 R√? 8	56 0	?	01	02	03	04	05	06	07	08	09	10	11	12	13	14	15	16	17	18		20 20	21	22		_	_	26	<u> </u>	28	29	μ	23%
əti 3F	R 🗸 ? 💊	0	?	-	02	_	-	05	_	_	_	_	10	_	_	_	14	_	16	17	18		_	21	_		24	_	_	<u> </u>	28	Η	\vdash	
ət2 2F	R 🗸 ? <table-cell></table-cell>	0	?		02		-	_	06	_	_	_		_	_			_	_	_	_	19	_	_	22	_		_	-		-	Η	\vdash	1%
ət2 2F	R 🗸 ? <table-cell></table-cell>	2	?	01	-	-	-	-	06	-	08	-	-	-	_	13	-	-	_	_	_	19	-	_	22		_	_	26	27	28	29	Η	170
ət2 3F	R 🗸 ? 💊	1	?	01	02	03	04	05	06	07	08	09	10	11	12	13	14	15	16	17	18	19	20	21	22	23	24	25	26	27	28	29	30	0~
15 1F	R 🗸 ? 💊	0	U	01	02	03	04	05	06	07	08	09	10	11	12	13	14	15	16	17	18	19	20	21	22	23	24	25	26	27	Γ		Π	2%
15 2F	R 🗸 ? <table-cell></table-cell>	0	U	01	02	03	04	05	06	07	08	09	10	11	12	13	14	15	16	17	18	19	20	21	22	23	24	25	26					U 🔈
141F	R 🗸 ? 💊	0	U	01	02	03	04	05	06	07	08	09	10	11	12	13	14	15	16	17	18	19	20	21	22	23	24	25	26					0%
14 2F	R 🗸 ? 💊	0	U	01	02	03	04	05	06	07	08	09	10	11	12	13	14	15	16	17	18	19	20	21	22	23	24	25	26					<u> </u>
141F	R 🗸 ? 💊	0	U	01	i l	-	-	05	-	_	-	_	10	_	_	_	14		16	17				21		-	24	_	26		L	\square		0%
14 2F	R 🗸 ? 💊	0	U	_	02	_	_	_	_	_	_	_	10	_	_	13	_	_	_	_	_	19	_	21	22	-	_	_	26	<u> </u>	28	29		<u> </u>
13 1F	R 🗸 ? 💊	0	U	-	02	_	-	_	_	-	08	_		_	_	13	\sim			_	_	19		_	22		_		26	<u> </u>			\vdash	0%
13 2F	R 🗸 ? <table-cell></table-cell>	0	U	-	02	_	-	_	06	_	_	_	_	11	_	_		15	_	_	_	19		_	22	-	-	-	26	<u> </u>	28		\vdash	<u></u>
13 1F	R 🗸 ? 💊	0	U	-	02	_	-	_	_	-	_	_	_	_	_	_	-	_	_	_	_	19	_	_	22	_		_		<u> </u>	28	29	\vdash	0%
13 2F	R 🗸 ? <table-cell></table-cell>	0	U	01		03	04	05	_	07	_	_	10	_	_	-	_	15	_	_	18	_	-	21	-	-	24	25	26	27	\vdash	\vdash	\vdash	0707
13 1F	R 🗸 ? <table-cell></table-cell>	96	С	_	02	_	04	_	06 06	07	08	09	10	11	12 12		14	15	_	17	18	19 19	-	21		23	24	25	26	07	28	\vdash	\vdash	97% C O
13 2F	R√? 8 R√? 8	97 100	C C	-	02	_	04	-	06	_	08	07	10		12	10	<u> </u>	15			18		_	_		23 23	24	-	<u> </u>		28	20	\vdash	C O~ 50%
12 1F	R√? 8	0	U	_	02	_	_			_		_	_	11		13						19			22						20	21	\vdash	50% E O
12 1F	R√? 8	100	C	01		03	_	05	_	07	08	09	10	ii)	12	13	14	15	-	17	18	19	20	21	-	23	24	25	26	27	\vdash	\vdash	\vdash	50%
12 11 12 2F	R ✓ ? N	0	U	_			_			_		09	10	11	12				_	_	_	19	_	21	22	_		25		27	28	Η	\vdash	F O



Mathematics Revision

• We encourage all students to use the ICT facilities in the maths department to support their independent study. The department is open during lunch and before/after school.

• The Maths team are also available after school everyday of the week until 4:30 pm should students require any further assistance.



GCSE Science

Combined and Separate



		Key Dates						
Date	Paper	Topics						
10 th May AM	Combined Biology Paper 1	Cell biology Organisation Infection and response Bioenergetics						
17 th May AM	Combined Chemistry Paper 1	Atomic structure and the periodic table Bonding, structure, and the properties of matter Quantitative chemistry Chemical changes Energy changes						
22 nd May AM	Combined Physics Paper 1	Energy Electricity Particle model of matter Atomic structure						
7 th June PM	Combined Biology Paper 2	Homeostasis and response Inheritance, variation and evolution Ecology						
11 th June AM	Combined Chemistry Paper 2	The rate and extent of chemical change Organic chemistry Chemical analysis Chemistry of the atmosphere Using resources						
14 th June PM	Combined Physics Paper 2	Forces Waves Magnetism and electromagnetism						

Combined Science



- The assessment is 1 hr and 15 mins.
- The assessment is out of 70 marks.
- Students must answer all questions.
- The paper will include multiple choice, structured, closed short answer, and open response questions.
- Calculators may be used in the examination.
- Available at foundation tier and higher tier.
- The foundation tier paper with target grades 1–5.
- The higher tier paper with target grades 4–9.

		Key Dates							
Date	Paper	Topics							
10 th May AM	Biology Paper 1	Cell biology, Organisation Infection and response Bioenergetics.							
17 th May AM	Chemistry Paper 1	Atomic structure and the periodic table, Bonding, Structure and the properties of matter Quantitative chemistry Chemical changes Energy changes.							
22 nd May AM	Physics Paper 1	Energy Electricity Particle model of matter Atomic structure.							
7 th June PM	Biology Paper 2	Homeostasis and Response, Inheritance variation and evolution Ecology.							
11 th June AM	Chemistry Paper 2	The rate and extent of chemical change Organic chemistry Chemical analysis, Chemistry of the atmosphere Using resources.							
14 th June PM	Physics Paper 2	Forces Waves Magnetism and electromagnetism Space physics.							

Separate Sciences



- The assessment is 1 hr and 45 mins.
- The assessment is out of 100 marks.
- Students must answer all questions.
- The paper will include multiple choice, structured, closed short answer and open response questions.
- Calculators may be used in the examination.
- Available at foundation tier and higher tier.
- The foundation tier paper with target grades 1–5.
- The higher tier paper with target grades 4–9.

Resources

- BBC Bitesize https://www.bbc.co.uk/bitesize/levels/z98jmp3
- Remember to select subject and exam board: AQA
 <u>Separates</u>: AQA Biology/Chemistry/Physics
 <u>Combined</u>: AQA Combined Science Trilogy
- You tube: My GCSE Science Look for AQA and FreeScience lessons.
 Cognito GCSE Biology, Chemistry and Physics.
- For Specification and exam papers: <u>https://www.aqa.org.uk/subjects/science</u>
 - Afterschool Revision:Monday:Biology Triple and Higher combinedChemistry Foundation combined.Chemistry Foundation combined.Tuesday:Chemistry TriplePhysics Foundation and Higher combined.Wednesday:Biology Foundation combined.Friday:Chemistry Higher combinedPhysics Triple







GCSE Citizenship



CITIZENSHIP GCSE



Exam board: EDEXCEL.

<u>Two final examinations</u> at the end of year 11 (June). Both papers are 1 hr 45 mins.

Paper 1: 21st May AM Paper 2: 3rd June PM <u>Citizenship Action coursework</u>: this is done in groups, where students identify an issue they care about and try to do something about it. This is done in their own time, with structured deadlines in December, February, and a final deadline of Easter.

Students are assessed on their coursework in the second exam.



Other Ebacc Subjects



GCSE Geography

Oxford Cambridge and RSA

Geography GCSE- OCR B

Paper 1: Friday 17th May PM 1 hour 15 mins

Our Natural World (35%) Global hazards Changing climate Distinctive landscapes including fieldwork Sustaining ecosystems

Paper 2: Wed 5th June AM 1 hour 15 mins

People and Society (35%)

Urban futures including fieldwork Dynamic development UK in the 21st century Resource reliance.

Paper 3: Fri 14th June AM 1 hour 30 min

Geographical exploration (30%)

This component draws on geographical knowledge, understanding and skills that have been developed in components 01 and 02.

This synoptic assessment enables students to demonstrate their understanding of the connections between the different elements of the subject.



OCR B: Geography for Enquiring Minds

m Practice Workbook

urce Supply and Deman

nde 9-1 Course



GCSE History

AQA

GCSE History

- Students will sit 2 exams.
- Each exam is 2 hours long.
- Each exam is broken up into 2 units that the students have studied (each an hour long)
- GCSE history has no tiered entry all students sit the same paper.

Revision:

- Year 11's will be given revision guides
- Year 11's will be given workbooks to plan/answer questions and practice exam technique
- Revision classes are held every Thursday between 3:15-4:15
- Videos about exam technique and about each unit are on Google Class
- Homework, which is due every week, is focused on revision.



Exam board:



GCSE History

Paper 1: 15th May 2024 AM (2 hours)

This paper will contain the following two units:

• Conflict and tension between East and West, 1945-1972 (1 hour)



• America: opportunity and inequality, 1920-1973 (1 hour)





Exam board:





This paper will contain the following two units:

• Britain: health and the people, c1000 – present day (1 hour)





• Elizabethan England, 1568-1603 (1 hour)





Exam board:



GCSE

French and Spanish



Pearson Edexcel GCSEsPearson Edexcel GCSEsFrench (2016)Spanish (2016)

Final Assessment

- Tiered exams
- Foundation Grade 1-5
- Higher Grade 4-9
- Final tier decisions will be made after the upcoming December mocks

Skill	Percentage	Duration	French	Spanish
Speaking	25%	12mins prep F 7-9 mins exam H 10-12 mins exam	Individual timeslots Thurs 2 nd May Fri 3 rd May	Individual timeslots Thurs 2 nd May Fri 3 rd May
Listening	25%	F 40 mins H 50 mins	Tues 14 th May AM	Tues 4 th June AM
Reading	25%	F 45 mins H 1 hr	Tues 14 th May AM	Tues 4 th June AM
Writing	25%	F 1hr 15mins H 1hr 20mins	Fri 24 th May AM	Mon 10 th June PM

Pearson Edexcel GCSEsPearson Edexcel GCSEsFrench (2016)Spanish (2016)

Resources

Revision guide and workbook available from your class teacher

£6 for the pair £3.50 individually





Memrise vocabulary learning website/app (Little and often)

Active Learn

ActiveLearn - in addition to homework tasks, students have access to revision activities from all 5 years of language learning.

MEM

RiSE

Pearson Edexcel GCSEsPearson Edexcel GCSEsFrench (2016)Spanish (2016)

After-school sessions

Providing support in catching up on missed work, preparing for speaking exams, revision and extension work. French Tuesday 3:15-4:15pm Languages 3 Spanish Tuesday 3:15-4:15pm Languages 1

Working at home

Focus 1: Learning vocabulary. Little and often is the O
 Using class vocabulary books and online sites such as Memrise, pupils should be independently learning vocabulary.
 Focus 2: Preparing for speaking exam.
 Drafting and learning answers for all 5 conversation themes in blue

conversation booklet which will be distributed this half-term.

GCSE SPANISH eparaticonversatio



GCSE Computer Science



OCR GCSE Computer Science 9-1

Three units of work; one is an NEA and two are exams. The exams are worth 50% each and the NEA is a programing project which is 0% weighted.

NEA: Programing Project in Python. 20 hour assessment. Completed in year 10.

python."

Unit J277-01: Computer Systems (exam). Taught in year 10. Revisited after Easter (April 2024).

Unit J277-02: Computational Thinking, Algorithms and Programing (exam). Taught in year 11.

Paper 1: Wed 15th May (PM) 1 hr 30 mins

Paper 2: Tues 21st May (PM) 1 hr 30 mins

After school intervention sessions are available with Mr Cook in the Gates suite every Tuesday after school.



If you are interested in revision websites and purchasing a revision guide, please see Mr Cook.





Other Option subjects



GCSE

Art Photography



GCSE Art and Photography

EDEXCEL Exam Board

Coursework mark is worth 60% of GCSE

All work completed in lessons, holidays and after school form this part of the grade.

75% of the coursework mark is their sketchbook work.25% is the final piece they create during mock exams

Dates for mocks

Art: 6th/7th Nov

Photography: 8th/9th Nov



GCSE Art and Photography

Exam mark worth 40% of GCSE

All work completed in lessons, afterschool and in the holidays form this part of the grade

75% Folder work

25% Exam final piece

Exam dates

Art: 22nd - 23rd April

Photography: 24th - 25th April

EASTER HOLIDAY Day EXTRA WORK BEFORE THE EXAM: 3rd April 10 am to 3pm





GCSE Business



Edexcel GCSE Business Studies 9-1

Unit 1 - Investigating a small Business (90 marks) worth 50%.

- Enterprise and entrepreneurship.
- Spotting a business opportunity.
- Putting a business idea into practice.
- ✤ Making the business effective.
- Understanding external influences on business.

Revision materials, past paper link and lesson resources available on <u>Google Classroom</u>.
 Homework booklets given and due in every three weeks, covering the relevant topic areas.

Unit 1 written exam - Tuesday 14th May (PM) 1 hr 45 minutes

- Section A is worth 35 marks.
- Section B is worth 30 marks.
- Section C is worth 25 marks.

The paper consists of calculations, multiple choice, short-answer and extended writing questions. Applying Mathematical skills is crucial to answer the numeracy questions.







Edexcel GCSE Business Studies 9-1

Unit 2 - Building a Business (90 marks) worth 50%.

- Growing the business.
- Making marketing decisions.
- Making operational decisions.
- Making financial decisions.
- Making human resource decisions.

Revision and support available every Tuesday 3.30 – 4:30pm Lovelace Suite with Mrs Miles.

Unit 2 written exam - Wednesday 5th June (PM) 1 hr 45 minutes

- Section A is worth 35 marks.
- Section B is worth 30 marks.
- Section C is worth 25 marks.

The paper consists of calculations, multiple choice, short-answer and extended writing questions.

GCSE revision guides available from Amazon or directly through the school.









OCR Cambridge National Level 1/2

Child Development

Oxford Cambridge and RSA

Child Development - OCR Cambridge Nationals		
RO57 – Health and Well- being for Child Development	RO58 – Create a Safe Environment & Understand the Nutritional Needs of Children from 0-5 Years	RO59 – Understand the Development of a Child from 0-5 Years
Year 11 Exam: 21 st May PM 1 hour 15 mins (40% of overall grade).	Year 10 Coursework (30% of overall grade) Completed.	Year 11 Coursework (30% of overall grade) Due Friday 8 th December
Content being covered from January 2024 onwards.	Compictedi	2023.
All resources are available on Google Classroom	Coursework support available Tuesdays, Thursdays and Fridays 3:30 – 4:30pm in the Science Computer Suite.	Coursework support available Tuesdays, Thursdays and Fridays 3:30 – 4:30pm in the Science Computer Suite.



OCR Cambridge National Level 1/2 Creative iMedia

Oxford Cambridge and RSA



OCR Level 2 Creative iMedia



Three units of work; two are coursework based with one exam. The exam is worth 50%.



The coursework units are worth 50%.

Unit R093 - Creative iMedia in the media industry (exam). Homework in year 10. Revisited after Christmas (January 2024).

<u>Unit R094</u>- Visual identity and digital graphics. Taught in year 10.

<u>Unit RO95</u> - Characters and comics. Taught in Year 11.

Exam - Mon 10th June (PM) 1 hr 30mins

RO95 - coursework which is completed in school. Final deadline Wednesday 20th December.

After school intervention sessions are available with Mr Cook in the Gates suite every Tuesday.

If you are interested in revision websites and purchasing a revision

Guide please see Mr Cook at the end of this talk.






GCSE Dance




GCSE DANCE

- 60% Practical (NEA)
- 40% Written Exam lasting 1¹/₂ hours
- 1st NEA end of October 2023 (set phrases x2)
- 2nd NEA 18th January 2024 (duo)
- 3rd NEA 20th March 2024 (students own choreograph
- Written exam: 12th June 2024 AM



Revision and Rehearsals

- Revision guides created by Mrs Halse will be distributed
- Dance studio is open after school every day apart from Mondays for students to book to rehearse their NEA pieces
- 6 professional works to revise can be viewed, in part, on YouTube.





GCSE Design and Technology







GCSE Design and Technology (9-1)

Timber Specialism

Year 10

- Three projects (Timber Cabinet, Sustainable Design and Human Centered Design)
- Theory lessons
- Potential involvement in competitions and events
- Potential involvement from working professionals

Year 11

During Year 11 students will be planning for and completing their controlled assessment (NEA) project. They will also be taught through theory lessons to prepare for the exam component that is sat in the summer.

· · · · · · · · · · · · · · · · · · ·
Where could this lead me?
Further study at college or sixth form
where you could do A levels in Art,
Design and Engineering based courses.
Apprenticeships or Vocational
Qualifications in a variety of careers in
the trade.





GCSE Design and Technology (9-1)

Timber Specialism

Controlled Assessment (NEA) 50% of the qualification 100 marks

Investigate (16 marks)

This includes investigation of needs and research, and a product specification

Design (42 marks)

This includes producing different design ideas, review of initial ideas, development of design ideas into a chosen design, communication of design ideas and review of the chosen design

Make (36 marks)

This includes manufacture, and quality and accuracy

Evaluate (6 marks)

This includes testing and evaluation.



Written Exam : 18th June 24 (AM) 1 hour and 45 minutes

50% of the qualification 100 marks

Section A: Core Content (40 marks)

This section contains a mixture of different question styles, including open-response, graphical, calculation and extended-openresponse questions. There will be 10 marks of calculation questions in Section A.


Section B: Specialist Knowledge (60 marks)

This section also contains a mixture of different question styles, including open-response, graphical, calculation and extended-openresponse questions. There will be 5 marks of calculation questions in Section B.



🗙 📥 Overview X Classwork for 11C/DT1 × + σ ≡ E Classroom > 11C/DT1 O • 0 🗂 🛆 🔅 8 8RY3/Dt (2023) 8 8RZ3/Dt (2023) - Create 8T/Ta14 (2023) All topic: 9TDo (2023) GCSE Controlled Assessment Task 9RX3/Dt (2023) 9RY3/Dt (2023) • Contextual Challenges 9RZ3/Dt (2023) **(1)** NEA Portfolio (ONLY work within this do... III 1 9T/Ta14 (2023) Example Folders and Mark Scheme 1 10A/Dt1 (2023) 10B/Dt1 (2023) 0 Estimated Grade Boundaries for NEA Section 1 11C/DT1 Exploring the Context Year 7 (NEW) 0 Client Research / Interview Year 8 (NEW) Idea Generation Year 9 (NEW) G Greenpower Team NEA Pictures S School Counc Archived classe Exam Preperation and Revision 🕄 Setting E P Type here to search 요 💿 😰

I recommend this revision guide which is £10.99 on Amazon.







GCSE Drama

Oxford Cambridge and RSA

GCSE DRAMA Component 1: Devising 30% of the qualification – 60 marks

Practical (20 Marks)

Create and develop a devised piece from a stimulus

Devised Performance: 16 November 2023

Portfolio (40 Marks)

Written narrative of devising journey


This is in three sections:

Section 1 and 2: Research and Rehearsal Logs: Friday 15 December

Section 3: Evaluation.

Deadline: Friday 26 January

Students must complete their portfolio at home



GCSE DRAMA Component 2: Presenting and Performing Texts 30% of the qualification – 60 marks

Practical (40 Marks)

Students will perform two extracts from a chosen text

Pro Forma (20 Marks)

Create and develop ideas to communicate meaning for theatrical performance

Students will answer four questions on their chosen text. (1000 words total).

Exam dates are set by the Visiting Examiner. The provisional time is March 2024

All students will need to plan and attend rehearsals after school. They can complete their questions at home.



Written Exam: 40% of qualification May 2024

Section A: Bringing Texts to Life

Questions on **Blood Brothers**


50 marks

Section B: Woman in Black

Analyse and evaluate a live theatre performance

30 Marks

Exam: 9th May PM 1 hr 30 mins





GCSE Film Studies




GCSE Film Studies (Eduqas)





Section A US Film Comparative Study






CINEMASCOPE



Section B Key developments in Technology



Section C US Independent Film Specialist Writing



How actors become stars Analysing journalism in film

Areas of Study

Production Techniques

History of Hollywood

Journalism (Film Reviews)




GCSE Film Studies (Eduqas)





Section A Global English Language



Section B Global Non English Language



Section C Global Independent <u>Global Film</u> Paper 2 23rd May PM

Component 2

1 hour 30 minutes

3 Sections Four questions in each section

Areas of Study

Narrative Theory


Representation of Characters




Film Style

GCSE Film Studies (Eduqas)



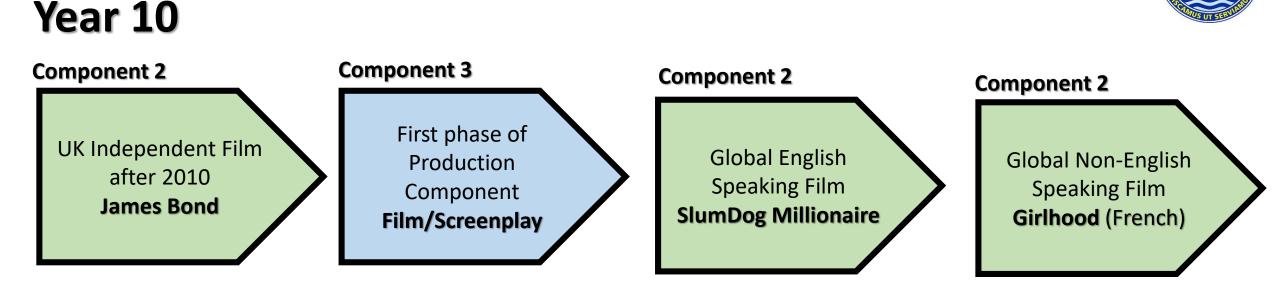


Framing the image How to describe different framing choices and techniques Extreme Close Up Medium Long Shot Interviewer Shot (IS) Moving Shot (MVS) Big Close Up (BCU) Long Shot (LS) F Close Up (CU) Very Long Shot (VLS) **High Angle Shot** Two Shot MCU Low Angle Shot (LAS) Medium Close Up Medium Shot (MS) Over the Shoulder Tilted Frame (TF)

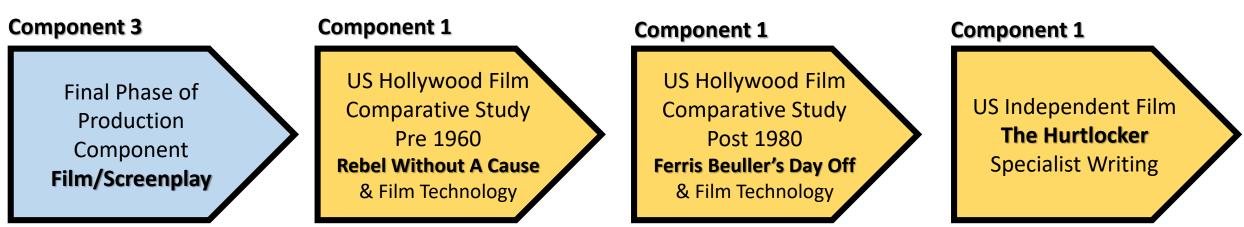


eduqas

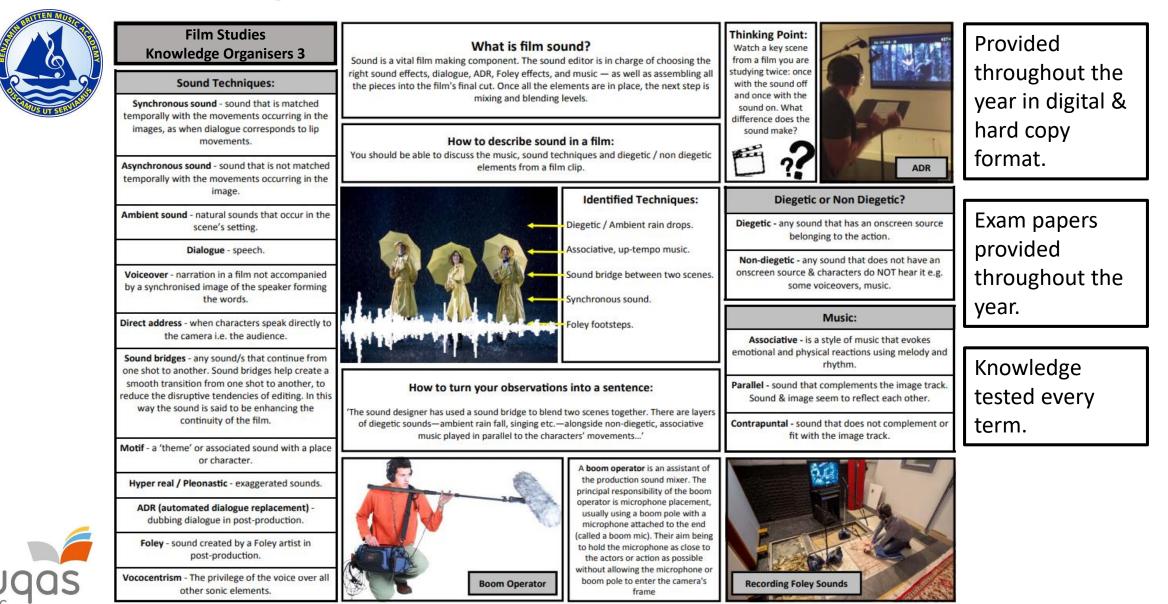
Sequence of Study



Year 11



Example of Revision Guides





WJEC Level 1/2

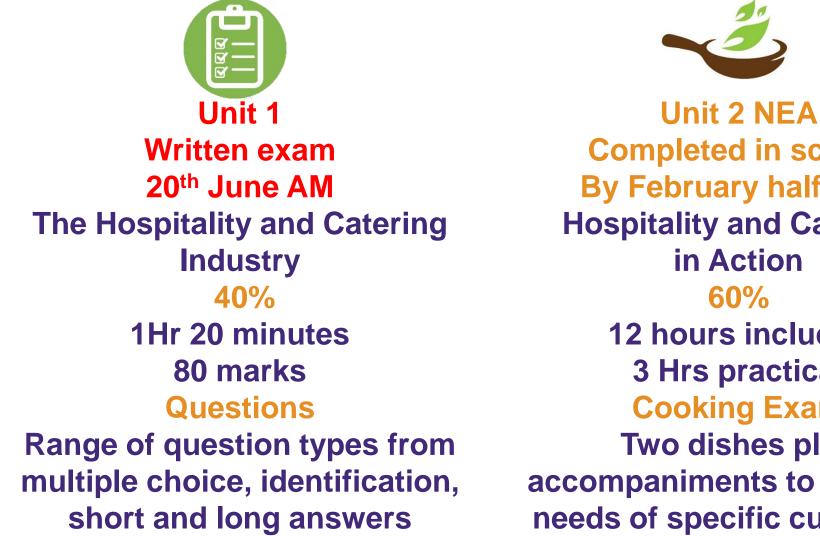
Hospitality and Catering



WJEC Level 1/2 Hospitality and Catering Technical Award



ASSESSMENTS





Completed in school By February half term Hospitality and Catering in Action **60% 12 hours includes 3 Hrs practical Cooking Exam Two dishes plus** accompaniments to meet the needs of specific customers

Final grades are accumulated from both unit 1 and unit 2 scores : Level 1 Pass Level 2 Pass

Level 1 Distinction

Level 1 Distinction *

Level 2 Merit

Level 2 Distinction

Level 2 Distinction *

Subject content – what is covered?

Unit 1 - The Industry

- **1. The Structure of the Industry and Employment**
- 2. Operation of the Kitchen and Front of House
- 3. Food Safety
- 4. Work Place Safety
- 5. Factors affecting success







Subject content – what is covered?

Unit 2 – Hospitality in Action

- **1. Nutrition of Food and Special Diets**
- 2. Commodities and the Impact of Cooking
- 3. Environmental issues and Menu Planning
- 4. Preparation and Cooking Techniques
- 5. Presentation of Dishes







WJEC Level 1/2 Hospitality and Catering









OCR Cambridge National Level 1/2 Health and Social

Oxford Cambridge and RSA

OCR Cambridge Nationals Level 1/2 Health & Social Care

Three units of work; two are coursework based with one exam.

The exam is worth 40%.

The coursework units are worth 60%.



RO32 - Principles of care in health & social care settings (40% exam).

Covered in year 10. Revisited in year 11 - January onwards.

<u>RO33</u> - Supporting individuals through life events (30%).

Completed.

RO35 - Health promotion campaigns (30%).

Coursework tasks completed to be submitted in year 11.

Exam Date / Components

RO32 written exam - Wednesday 5th June (PM) 1 hr 15 minutes

Principles of care in health & social care settings:

- Topic Area 1 Rights of service users.
- Topic Area 2 Person centred values.
- Topic Area 3 Effective communication.
- Topic Area 4 Protecting service providers & users.

Revision materials, past paper link and lesson resources available on <u>Google Classroom</u>.
 Homework booklets given and due in every three weeks, covering all topic areas.







OCR Cambridge Nationals Level 1/2 Health & Social Care

Important dates for your diary

Coursework submission deadline dates

Principles of care in health & social care settings:

✤ Task 1A - Current public health issues and the impact on society – Completed Friday 13th October.

- Task 1B Factors influencing health and well-being Due Friday 17th November.
- Task 2 Plan and create a health promotion campaign Due Wednesday 20th December.
- Task 3 Deliver your health promotion campaign Due Wednesday 20th December.
- Task 4 Evaluate your own performance Due Friday 19th January.



Support sessions available every Tuesday 3.30 – 4:30pm Lovelace Suite with Mrs Miles.





GCSE Music





GCSE Music

<u>Composition</u>: Develop your musicianship through the production of original music with complete creative control - your choice of composition brief.

2 Compositions = 30%



Performance: Develop your musicianship through free instrumental lessons, regular practical workshops and performance opportunities.

2 Performances = 30%

Coursework Deadlines

Free Composition: Friday 1st December 2023
 Performances: Friday 16th February 2023
 Brief Composition: Thursday 28th March 2024

Appraising: Listening exam – 1hr 15 Develop your listening skills and your ability to aurally analyse music ready for your exam.

Listening Exam = 40%







GCSE Music



Listening/Written Examination: Mon 17th June 2024 (PM) 96 marks = 40% (overall) approx. 1hr 15

8 Questions - 2 on each area of study

AOS 1: Musical Forms and Devices (including set work – Badinerie by Bach)

AOS 2: Music for Ensemble

AOS 3: Film Music

AOS: Popular Music (including set work – Africa by Toto)

Exam questions assess understanding of the elements of music, use of musical language and it's context, and are based on what the learner can hear in the music, rather than what they have memorised.

The two set works will always feature in the exam, giving candidates reassurance:

1 - Badinerie by J.S. Bach 2 - Africa by Toto



OCR Cambridge National Level 1/2 Sports Studies

Oxford Cambridge and RSA

OCR Cambridge Nationals Level 2 in Sports Studies.

Unit R185 – Performance and Leadership in Sport.

This unit will conclude at the end of the Autumn term, with all coursework due before Christmas.

Practical assessments have taken place for all students and the final NEA assessments (evaluation and training diaries are currently being undertaken in lessons.



How can we support our child?

Attendance to lessons is key – NEA assessments can only be completed in school with a teacher present.

Research tasks can and should be completed at home. These will be set via Google Classroom.

If a student misses a lesson, it is imperative they catch up ASAP.

What does this unit entail?

Externally assessed unit Written exam: 13th May 2024 PM – duration 75 minutes

There is no tier of entry – all students will sit the same exam paper.

- Issues that affect participation
- The role of sport in promoting values
- Understand the importance of hosting major sporting events
- Know about the role of national governing bodies in sport.
- Technology in sport



How can we support students to success?

- Attendance to lessons is essential
- Use revision materials provided by the department to complete the tasks set as homework.
- Practice papers will be provided and set as homework tasks.
- Make use of revision and catch up sessions after school



How will the grades be calculated overall in summer 2024?

The combined amount of marks for the course is 190 across the three units studied.

<u>R186 – Sport and the media</u>

(NEA Coursework) This unit comprises of **40 marks** and was the optional unit completed in Year 10.

<u>R185 – Performance and Leadership in Sport.</u> (NEA Coursework and practical assessments) This unit comprises of **80 marks** and will be completed at the end of this term, once all 5 NEA assessments have been completed. <u>R184 Contemporary issues in sport</u> External examination – May 2024 This unit comprises of **70 marks** and the content will be taught from January 2024.



Exam Rules and Regulations





Before sitting your exams, ensure you know:

> the date, time and location of your exams you might find it helpful to write this information in a calendar or planner

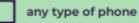
who to contact at school or college in case there's an emergency that makes you late or unable to sit your exam

Wha	at you will need:
	a clear pencil case
	at least two black ink pens – blue pens are not acceptable
	an approved calculator for relevant exams
	appropriate apparatus such as a ruler or protractor for relevant exams
	a clear water bottle if you wish to take one in – it must not have a label

Contingency sessions:

There are contingency sessions within the Summer 2024 exam timetable - the afternoon of 6 June and 13 June 2024 and the morning and afternoon of 26 June 2024. Make sure you are available on all three dates even if you do not have an exam.

What you cannot take into exams:



revision notes



any type of watch (this includes analogue, digital and smart watches)

Other important information:

Listen carefully to the invigilator's instructions which will be specific to your exam. If you are unsure of anything, please raise your hand and wait for the invigilator.

Fill in your details on the front of your answer booklet.

If you need additional answer sheets, raise your hand and wait for an invigilator who will provide you with one. Remember to add your details to this booklet too.

If you need to use the toilet or feel unwell, raise your hand and wait for an invigilator who will escort you from the exam room.

Make sure you stay silent - talking to a fellow candidate could result in disgualification from all your exams.

If you have any questions about your exams, please ask your teacher or exams officer.



What happens if my child is ill at the time of Assessment?

The Joint Council for Qualifications (JCQ) guidance states that if your child is ill at the time of Assessment, your child may be eligible for special consideration. All applications <u>must be supported by the school.</u>

The current guidance states that at least 25% of the total assessment <u>must</u> have been completed. An award <u>cannot</u> be made where none of the components/units within a specification have been completed. <u>The calculation, if awarded, is made by the exam board and not by the school and must be applied for at the time of assessment.</u>

Special Consideration

2 Which candidates will be eligible for special consideration?

Special consideration must be applied for at the time of the assessment.

- 2.1 Candidates will be eligible for special consideration if they have been fully prepared and have covered the whole course but performance in the examination, or in the production of coursework or non-examination assessment, is materially affected by adverse circumstances beyond their control. These include:
 - 2.1.1 temporary illness or accident/injury at the time of the assessment;
 - 2.1.2 bereavement at the time of the assessment (where whole groups are affected, normally only those most closely involved will be eligible);
 - 2.1.3 domestic crisis arising at the time of the assessment;
 - 2.1.4 serious disturbance during an examination, particularly where recorded material is being used;
 - 2.1.5 accidental events at the time of the assessment such as being given the wrong examination paper, being given a defective examination paper or CD, failure of practical equipment, failure of materials to arrive on time;
 - 2.1.6 participation in sporting events, training camps or other events at an international level at the time of the assessment, e.g. representing their country at an international level in chess or football;
 - 2.1.7 failure by the centre to implement **previously approved** access arrangements for that specific examination series.

6 This is the maximum allowance and will be reserved for the most exceptional cases, such as:

- terminal illness of the candidate;
- terminal illness of a parent/carer;
- death of a member of the immediate family within two months of the examination;
- very serious and disruptive crisis/incident at or near the time of the examination.

4% Very serious problems such as:

- · life-threatening illness of candidate or member of immediate family;
- major surgery at or near the time of the examination;
- severe disease;
- · very recent death of member of extended family;
- severe or permanent bodily injury occurring at the time of the examination;
- serious crisis/incident at the time of the examination.
- NB 'Very recent' is defined as within one month of the examination(s) taking place. The centre **must** be satisfied that there has been a material detrimental effect on candidate examination performance or in the production of coursework or nonexamination assessment.

3% A more common category (more cases will fall into this category), including:

- recent traumatic experience such as death of a close friend or distant relative;
- recent illness of a more serious nature;
- flare-up of a severe congenital/medical condition or a psychological condition;
- broken limbs;
- organ disease;
- physical assault trauma before an examination;
- recent crisis/incident;
- witnessing a distressing event on the day of the examination involved.

NB 'Recent' is defined as up to four months prior to the examination(s) taking place. The centre **must** be satisfied that there has been a material detrimental effect on candidate examination performance or in the production of coursework or nonexamination assessment. 2% The most common category of allowance (most cases will fall within this category):

- illness at the time of the examination;
- broken limb on the mend;
- concussion;
- effects of pregnancy (not pregnancy per se);
- extreme distress on the day of an examination (not simply exam related stress);
- allowance on the last paper taken in a day when a candidate has been entered for three or more examinations timetabled for the same day and the total duration of those papers is more than 5 hours 30 minutes (GCSE examinations) or more than 6 hours (GCE examinations).

(Where extra time has been used following formal approval, this should be included in the calculation.)

(Supervised rest breaks **must not** be included in the total duration of the papers when applying for special consideration.)



- noise during examination which is more than momentary;
- · illness of another candidate which leads to disruption in the examination room;
- stress or anxiety for which medication has been prescribed;
- hay fever on the day of an examination;
- minor upset arising from administrative problems.

Where the request for special consideration fails to meet the criteria, it will be rejected.

Can the school submit a grade for my child, who is currently not attending school?

There is <u>no facility for the school to award grades</u>. If your child does not attend school or their exams the school is not able to submit a Teacher Assessed Grade on their behalf.

When will my child receive their exam timetable?

Your child's exam timetable will be published at the end of March. Exam boards have set aside 'contingency days' in the exam timetables, these are for national emergencies only. They are not for students who have missed an exam due to illness, holidays etc. **Please ensure no holidays are booked during the exam season, after Easter to the end of June.**

Tonight we have representation from the following organisations







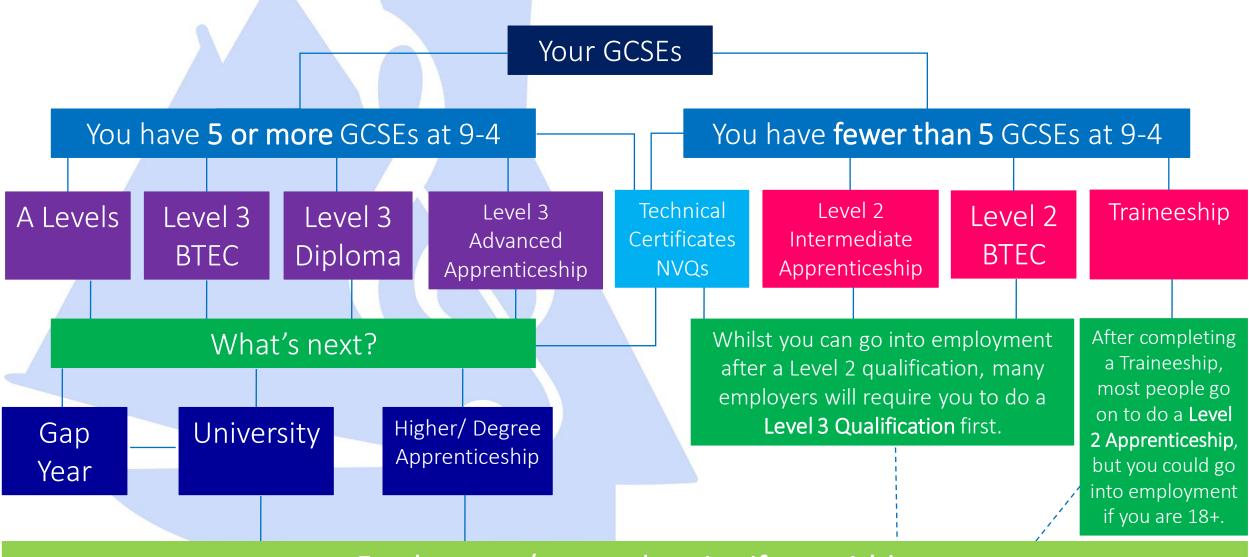


Post 16 All students are required to be in full time education until the age of 18.

As a general guide:

- 5 GCSE or equivalent passes at a Grade 5 or above to progress to A level courses
- At least one grade 4 or above in English and/or Maths for some post 16 courses
- To study a subject at A level, students usually require at least a Grade 5 in that subject at GCSE.
- A level Biology, Chemistry, Physics, Maths and French require a Grade 6 at GCSE.
- Most apprenticeships require a minimum grade 4 in English and Maths

What's your next move?



Employment / more education if you wish!

Careers provision for students in Year 11

- Every student will have a one-to-one meeting with the Careers team.
- Additional 'drop-in' guidance and support will be available in the Library every Monday-Thursday, 3:30-5:00pm. This is particularly useful for help with completing post-16 applications and creating CVs.



Careers provision for students in Year 11

- Local colleges and education providers will be delivering assemblies.
- Subject specific extra-curricular workshops and workshops aimed at enhancing general skills, such as effective revision techniques, will be delivered throughout the year.
- The school website will be regularly updated with useful careers information and notifications of upcoming open days, information evenings and trips.



After Mocks starting in the new year we will be running a series of afterschool classes trying to get a best fit to avoid clashes.

You will receive a letter, with your child assigned to two or more sessions. Whilst not compulsory, students are encouraged to attend.

What extra support is available to my child?

Our teachers are also putting on additional afterschool sessions and Sam would benefit from attending the sessions below. These strategies have previously proven successful and will be invaluable in raising levels of progress by focussing on intervention in a limited number of subjects either during the school day, after school or both.

This should not be seen as an indication that certain subjects are more important, instead it is based on where Sam needs more support. Every subject taken is significant.

We strongly recommend that Sam attends the following sessions up to the exam season to maximise his chances of achieving the higher grades.

<u>Monday</u>	<u>Tuesday</u>	<u>Wednesday</u>	<u>Thursday</u>	<u>Friday</u>
<u>(3:15 – 4:00)</u>	<u>(3:15 – 4:00)</u>	(3:15 – 4:00)	<u>(3:15 – 4:00)</u>	<u>(3:15 – 4:00)</u>
Maths		English	Art	

I am sure that you will appreciate the efforts being taken to support Sam, as we, in turn, appreciate the support offered at home.

Please be aware that the Maths Computing Breakout areas and main school library are open Monday to Thursday until 4.15 pm for independent study, with a wealth of resources and internet access available.



Exam Results day

Children will receive their examination results on Thursday 22nd August from 9.30am-12 pm.

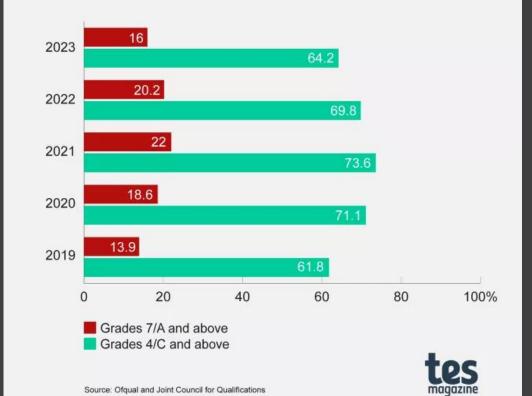
Results will be handed to scholars in the Sports Hall.





Pass Rates in England English Language

GCSE English language grades

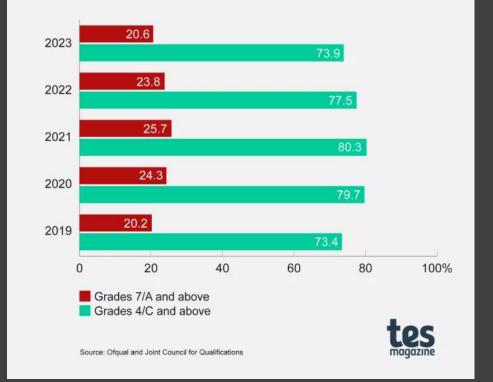


Source: Ofgual and Joint Council for Qualifications



Pass Rates in England

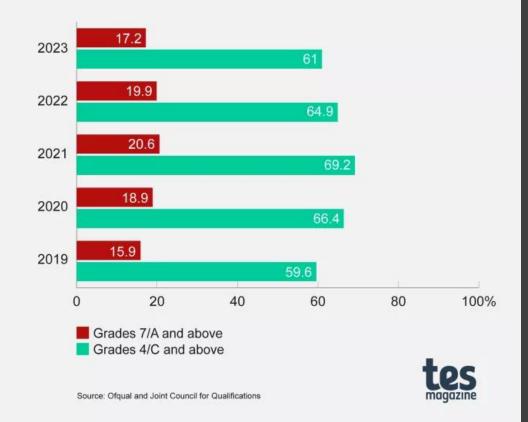
GCSE English literature grades





Pass Rates in England

GCSE maths grades



Remarks and retakes

- What is the GCSE Remark?
- A GCSE remark is a process of requesting a review of a <u>GCSE</u> <u>grade</u> assigned by an exam board. The process is usually initiated by the school, student or their parents, who believe that their grade is an unfair representation of what they demonstrated in the exam.
- The process involves several steps, including contacting the secondary school, which then contacts the exam board to request a review of the student's paper.

How Much Does a GCSE Remark Cost? (June 23 costings)

Clerical re-check which makes sure that all the pages were marked and summed.

Review of marking checks whether the mark scheme was applied correctly.

AQA - clerical check £8.70, remark £40.35 per paper OCR - clerical check £11, remark £57.50 per paper Edexcel - a clerical re-check £11.90, remark £44.50 per paper Please note that if you want to remark multiple papers, such as an entire GCSE maths examination, the cost could add up.

If your grade is raised as a result of a GCSE remark, the examination board will refund the cost of the remark.

However, if your grade remains the same or is lowered, you will not be reimbursed for the cost of the remark.

To remark all six science papers £240 To remark all three Maths papers £120 To remark both English Language papers £80 To remark all three papers Geography £180

How Much Time Does a GCSE Remark Take?

Typically up to three weeks, depending on various factors such as the workload of the examination board and the number of papers that were appealed at the same time.

Due to cost I tend to enter slowly, paper at a time to avoid one paper going up then cancelled out by a paper going down.

Resits



The government's resits policy forces students who have not achieved a pass in English and/or maths GCSE by age 16 to continue to work towards achieving these qualifications as a condition of their places being funded.

Students who achieve a grade 3 have to retake their GCSE, while students with a grade 2 or below can either take a functional skills level 2 or resit their GCSE.

Typically students can resit in November or the following Summer.



Just 16.4 per cent of students resitting GCSE maths in England passed with at least a grade 4 this year – down 4.8 percentage points on pre-pandemic levels.

Pass rates for English resits meanwhile hit 25.9 per cent, down by a similar level of 4.4 percentage points on the year before Covid-19 hit.

More from this theme

More research needed into GCSE resit teaching methods, charity says

(4mo

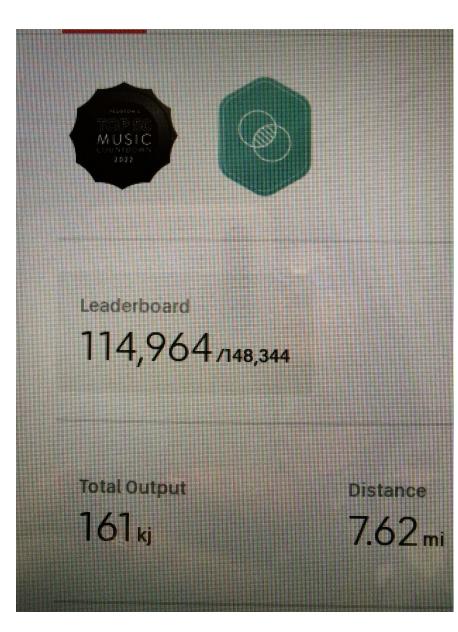


These grades do not define you as a person. 1/3 of all students nationally will have to resit either English or Maths or both, but we want to avoid that for as many of you that we can. As a student what can you do?

You have to work for it ...

To change your life you need to change your priorities.

Some final words from me before I hand over to Miss Armon...





UNTIL SOME POINT IN THE FUTURE WHERE YOU'RE FORCED TO KILL YOUR SLIGHTLY BETTER CLONE

THAT YOU CAN BE !!

Mrs Armon Head of Upper School

I'm beginning to panic Miss Armon – this is perfectly normal!

Don't worry too much about how you are going to get it all done. Get started, learn as you go, and it will all come to you.

Action creates momentum, and momentum energises you to keep going.

Attendance Behaviour Coursework, classwork and of course homework



Attendance and Attainment

As a school we want to ensure you can make the most of your time here. We know that high attendance and the success of your future is linked.

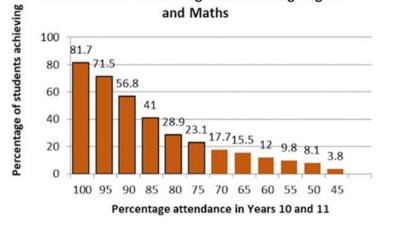
You are more likely to achieve success at GCSE level if you attend. The more you attend, the better your chances.

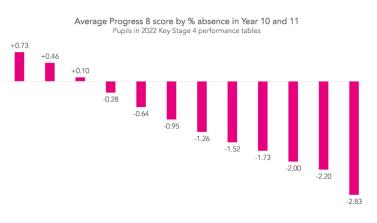
How much education is your child missing*?

Descriptor	Threshold Attendance	Actual Attendance	Whole Days Absent	Learning Hours Lost
Excellent	100%	190 days	0	0
	99%	188 days	2	10
	98%	186 days	Absent 0 2 4 6 7.5 9.5 11 13 15 17 19 21 23 25	20
Good	97%	184 days	6	30
	96%	182.5 days	7.5	37.5
Cause for concern	95%	180.5 days	9.5	47.5
	94%	179 days	11	55
	93%	177 days	13	65
	92%	175 days	15	85
	91% 173 days	173 days	17	
	90%	171 days	Days Absent 0 2 4 6 7.5 9.5 11 13 15 17 19 21 23	95
Unantinfactory	89%	169 days		105
Unsatisfactory	88%	167 days		115
	87%	165 days		125
Serious cause for concern	86%	163 days	27	135
	85%	161.5 days	28.5	142.5
	84%	159.5 days	30.5	152.5
Critical	83% 158 days	32	160	
Critical	82%	156 days	34	170
	81%	154 days	36	180
	80%	152 days	38	190

Evidence from a Department for Education study shows a strong correlation between school attendance and GCSE success. The chart below illustrates this:

Chances of 5+ GCSE 5-9 grades including English





<1% 1--5% 5-<10% 10--51% 15-<20% 20-<25% 25-<30% 30-<35% 35-<40% 40-<55% 45-<50% 50%+ (40,574) (204,607) (150,093) (61,046) (28,448) (15,490) (10,113) (6,748) (5,010) (4,010) (3,013) (12,125) % sessions missed due to absence in Year 10 and 11 (number of pupils)

*Figures based on 190 (whole year) expected attendance

Whole Learning Threshold Actual Days Descriptor Hours Attendance Attendance Absent Lost 190 days 100% 0 0 Excellent 99% 188 days 2 10 4 20 98% 186 days 97% 6 30 Good 184 days 7.5 37.5 96% 182.5 days 95% 180.5 days 9.5 47.5 94% 179 days 11 55 Cause for 93% 177 days 13 65 concern 92% 175 days 15 85 17 91% 173 days 19 171 days 95 89% 21 105 169 days Unsatisfactory 88% 167 days 23 115 87% 25 125 165 days Serious cause 27 135 163 days for concern 28.5 142.5 161.5 days 84% 30.5 159.5 days 152.5 83% 158 days 32 160 Critical 82% 34 170 156 days 81% 154 days 36 180 80% 38 152 days 190

How much education is your child missing*?

Percentage attendance

• 90% attendance 4 weeks per year

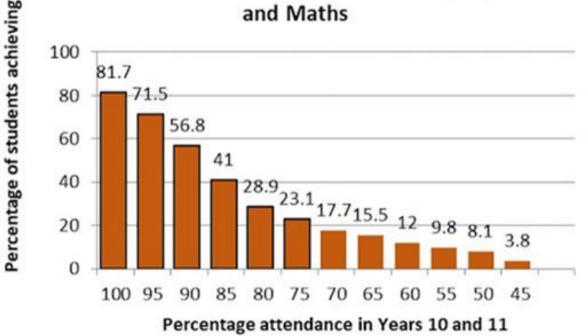
*Figures based on 190 (whole year) expected attendance

Attendance = Attainment

- On average 71.5% of students who have 95% attendance and above achieve 5 GCSEs at a grade 5+.
- Missed lessons = less understanding and lower confidence.

Evidence from a Department for Education study shows a strong correlation between school attendance and GCSE success. The chart below illustrates this:

Chances of 5+ GCSE 5-9 grades including English and Maths



Attendance= Progress

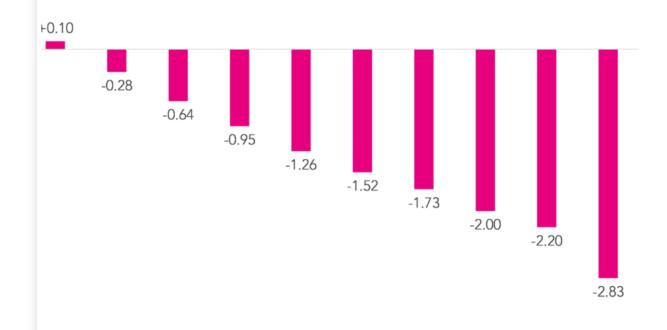
Pupils who missed less than 1% of sessions across Year 10 and 11 had an average P8 score of +0.73

³/₄ grade above in every subject.

80% attendance -0.64, over ½ of a grade below in every subject

50% attendance -2.83 nearly 3 grades below what they should have scored in every subject.

Average Progress 8 score by % absence in Year 10 and 11 Pupils in 2022 Key Stage 4 performance tables



<10% 10-<15% 15-<20% 20-<25% 25-<30% 30-<35% 35-<40% 40-<45% 45-<50% 50%+ 50,093) (61,046) (28,448) (15,490) (10,113) (6,748) (5,010) (4,010) (3,013) (12,125) % sessions missed due to absence in Year 10 and 11 (number of pupils)



Check you are up-to-date with your Non-Examined Assessments (NEA) / coursework.

Drawing up a basic revision timetable where time is set aside to focus on studies can help to keep you on track and save a lastminute panic.



Getting your act together requires a level of honesty you can't even imagine. There's nothing easy about realizing you're the one that's been holding you back this whole time.



Make sure they've got everything they need.

As simple as it sounds, new pens and notebooks can be a real motivator in encouraging teenagers to revise. Ensuring that they've got the equipment they need is a good starting point.

Teenage brains can be fairly easily distracted.

Ensure they've got somewhere quiet to focus, without distractions

A desk in their bedroom or a clear dining room table is perfect.





After-School Prep is available from 3.30-5pm where children can work independently or with the support of staff.

Children have access to computers and a printer. A drink and biscuit is also provided.





Sleep

In order to revise successfully, teenagers need to be well rested. Encourage them to get at least eight hours of sleep a night. They'll benefit from some wind-down time before bed with time away from screens and revision.





Eating well

In order to revise successfully, it's important to eat a balanced diet and drink plenty of water. Scientists recommend eating a diet rich in omega 3 to boost brain power. It is also imperative to eat breakfast before exams.

Breaks

You might think you've struck gold with a teenager who just can't get enough of revision but in actual fact working constantly can cause them to be less productive overall.



This is one of the most significant periods in a child's life; it can also be one of the most stressful – for parents and our children alike!



Mental Health

Stress and anxiety seem to go hand in hand with exams.

"It's not the end of the world if you don't get what you want or expected."



Mental Health

Lots of support is available to our children in school:

- Form tutors
- Teachers
- Head of Year/Assistant Head of Year
- School Counsellor
- Carers and Further Education Advisor

The role of parents in ensuring academic success is invaluable.

Thank you for attending this evening.

Parents not schools boost exam success, study suggests

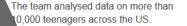
By Judith Burns Education reporter, BBC News

① 12 October 2012

🛉 🔗 🍠 🗹 < Share

Supportive parents do more than good schools to boost children's exam results, a study suggests.

Parents who help with homework and attend school events can outweigh the effect of weak schools, according to researchers in America.



Co-author Dr Toby Parcel, of North

Carolina Sate University, said: "Our study shows that parents need to be aware of how important they are."

Dr Parcel, a professor of sociology, said parents "should invest time in their children, checking homework, attending school events and letting kids know school is important. That's where the payoff is."

News > Education > Education New

Key to exam success is not wealth or social class but parents who help with homework

By Sarah Cassidy , Education Correspondent Wednesday 8 October 2003 00:00	1 💟 🖾	Click to follow The Independent		
Javing a parent who takes an active interest in a child's education is eight times	ADVERTISEMENT	ADVERTISEMENT		
more important in securing good exam results than wealth or social class, research claims.				
Children whose parents are involved in their schooling do up to 25 per cent better than pupils with families who are not involved, according to the study for the				
educational charity the Campaign for Learning.				
Dr Leon Feinstein from the London School of Economics estimated the statistical				
importance of active parenting from the findings. He said: "The interest that				
parents take in education is much more important than the parents' own				
education, social class or income in explaining how well the children are likely to do.				
uo.				
"This does not mean that these other factors do not matter, because they may, in				
turn, explain parental interest. However, the results do imply that it is through				
parental interest that social class impacts upon education. Interested parents make				
a huge difference, regardless of class or income."				



Supportive parents are key to good exam

results says a new study

Contact details

- Email: k.jenkins@benjaminbritten.school
- k.armon@benjaminbritten.school
- e.smith@benjaminbritten.school
- Telephone: 01502 582312
- Website: www.benjaminbritten.school
- This presentation will be posted on the school's website.

